ANNUAL REPORT



## A Profile of the Bossard Group

The Bossard Group is a global group of companies. It is still molded by members of the founding family, now representives by the seventh generation. Our focus is on fasteners and fastening technology. Thus, in addition to our broad range of quality products, we provide full engineering support for fastener applications and offer logistics services for fasteners and other C parts. Among our customers there are many industrial companies with international operations. Our holding company, Bossard Holding AG, is headquartered in Zug, Switzerland, and is listed on the Swiss Exchange. With some 1,700 employees, the group reports sales of half a billion Swiss francs.

The most important key figures are set out on the reverse of this cover.

IN CHF 1,000	2005	2004	2003	2002	2001
Gross Sales	514,943	497,314	433,404	449,737	507,585
Net Sales	497,084	480,534	416,749	432,029	488,221
EBITDA	41,788	40,526	29,824	33,529	22,564
in % of net sales	8.4	8.4	7.2	7.8	4.6
EBIT	31,131	27,170	15,879	18,421	5,913
in % of net sales	6.3	5.7	3.8	4.3	1.2
Net income/(loss)	20,851	18,222	9,502	9,575	-11,105
Cash flow 1)	31,508	28,348	20,119	21,074	2,099
Capital expenditures	20,385	16,847	4,506	3,856	9,879
Net debt	123,226	104,154	103,719	120,721	161,175
Shareholders' equity	169,309	147,284	138,978	135,242	134,914
in % of total assets	43.7	42.7	42.4	40.0	35.4
Total assets	387,007	344,803	327,405	337,768	380,606
Headcount at Dec. 31	1,624	1,490	1,350	1,316	1,366
Annual average number of employees 2)	1,607	1,441	1,277	1,254	1,440
Sales per employee 3	309.3	345.1	339.4	358.6	352.4
Closing price at Dec. 31	80.0	70.0	55.0	31.0	30.0
Bearer share high in CHF	86.3	75.0	55.5	43.8	75.0
Bearer share low in CHF	66.9	51.5	26.3	28.0	24.0

Net income plus depreciation without goodwill amortization
 Full time equivalent
 Basis: annual average number of employees

## Content

Report to the Shareholders	4
Review of 2005	12
Forecast for 2006	17
Products and Services	20
Corporate Culture	24
Global Presence	25
Services	28

# **Globalization of Coffee Consumption**



In the past few years coffee consumption worldwide has increased rapidly. To meet this demand modern high-performance coffee machines provide up to 400 cups of this stimulating beverage per hour. Design, efficiency and quality are just as important as capacity. Multifunctional fastening elements, jointly developed by the customer and Bossard, create new, reliable and rational solutions.

## Report to the Shareholders

## Sales up again with an over-proportional increase in profit

- Higher sales, particularly in America and in Asia
- Dividend increase from 18 percent to 19 percent together
- with an jubilee payout of 4 percent
- Good prospects for 2006

Once again, the board and the executive committee can look back on a year in which positive signals clearly predominated. With sales of CHF 515 million, Bossard surpassed the CHF 500 million mark for the first time again since 2001. It must be noted that in the reporting year business volume of some CHF 15 million was divested through the sale of Sigma AG in Stans, Switzerland – Bossard's assembly technology subsidiary – to the Komax Group and the transfer of Bossard Germany GmbH in Duisburg, Germany to our alliance partner the Böllhoff Group. Consequently, with an unchanged scope of consolidation, total sales would again have been in the region of the record year 2000, when they reached CHF 536 million. In line with the general development of the world economy, the main contributors to growth were the North American, Asian and Eastern European markets. Sales in Bossard's Swiss home market and the other mature West European markets were below expectations and only marginally higher than in the prior year. Apart from carefully nurturing its established markets, Bossard's long-term and consistent strategy of focusing on those regions in which multinational industrial companies are increasingly building up production capacities has again proved its worth.

### **Record Profit Despite Intensive Reorganization Efforts**

The positive development of business volume is reflected in the good progress made in reported earnings despite major reorganization activities, particularly in America and in France. The consolidated profit of CHF 20.9 million makes it the highest net income in the history of the company.

Enhanced earnings in the reporting year and the Group's robust situation together with a equity ratio at end 2005 of 43.7 percent of the balance sheet total of CHF 387 million led the board to propose to the shareholders a further increase in the dividend in line with its defined dividend policy of a 30 percent payout ratio of the net income. The dividend is to be raised from 18 percent to 19 percent. In addition, a onetime jubilee dividend payout of 4 percent based on total share capital or roughly 21 percent of the normal annual dividend payment is to be made in connection with the company's 175<sup>th</sup> anniversary. This jubilee will be addressed later in this report.

A glance at the individual markets shows a further increase in sales in America and in Asia. In local currencies sales rose in America by 7 percent and in Asia even by 34 percent. The Group's Indian subsidiary proved itself to be a major engine of growth, increasing sales volume by some 53 percent. Sales of the Chinese company were up by 41 percent. Bossard now has some 200 employees in China.

The earnings situation in America is not yet satisfactory. Although clear progress has been made with regard to profitability through good sales growth and the implementation of operational corrective measures, further efforts must be made to reach the European profit level. With the completion of a new central warehouse and the resulting closure of the four former locations as well as through the full introduction of Bossard's standard ERP system in the largest business unit in America, we have created an excellent environment that will allow us to also multiply Bossard's successfully established business practices in the companies acquired in the American market.

As in America, we have also introduced Bossard's standard ERP system in France and have commenced with the centralization of the various warehousing facilities. These important and future-oriented measures, however, impacted negatively on earnings development in the past year. With the acquisition of the Polish Sal-Pol Sp.Z o.o as of September 1, 2005, Bossard has further strengthened its activities in the growth region of Eastern Europe. In these very promising markets it is our declared objective to implement the same strategies which were successful in establishing Bossard's presence very early on in the Asia Pacific area in the 1990s and thus to become the partner of choice for multinational companies relocating to this growth region.

### Still Steering a Successful Course with 2-B-global

The cooperation commenced with the Böllhoff Group in 2004 under the 2-B-global label has developed extremely well. Given our complementary strengths, together with Böllhoff we are in an even better position to meet the growing demand from customers with international operations for harmonized supply concepts worldwide handled by one strong partner. Apart from one major multinational that did not figure among either Bossard's or Böllhoff's customers, new contracts were concluded in various countries and new contacts were established. The sale as of May 1, 2005, of Bossard's German subsidiary to our alliance partner and market leader in Germany is an integral part of this successful cooperation. In the world market today, 2-B-global is clearly the leading suppliers of services in the field of fastening technology for industrial production requirements.

The price situation on the procurement side for fastening parts has cooled down noticeably. After the increases in the price of steel in the prior year proved to be an exceptional challenge for Bossard's worldwide procurement network despite multiple safeguards, it was essentially a return to "business as usual" in 2005.

## The Target for 2006 is renewed Higher Profit Growth than Sales Growth

For 2006, the board and the executive committee are focusing on continuing the very satisfactory development achieved in the reporting year. Such optimistic expectations are based on a positive assessment of global economic developments in the coming year. It is anticipated that development on the sales side for the Group as a whole will be comparable with 2005 and, as in 2005, sales development in geographic terms will be led by the strongly growing markets in Eastern Europe and in Asia. Given statements made by major customers, we expect a somewhat flat trend in sales in North America whereas the positive signs for an economic upswing in Western Europe give rise to hope that in this region business will pick up in 2006. With increased sales and the consistent utilization of the substantial investments made in infrastructure and systems in 2005, we will strive for a further increase in profit that is higher than sales growth.

## Comprehensive Analysis Largely Confirms Basic Strategy

The Bossard families, the board and the executive committee have intensively reviewed the long-term development of the company – partly as a result of the unexpected death of Heinrich Bossard, Group CEO for so many years, and partly within the scope of an ordinary review of the strategic business processes. In a special statement in this annual report, the representatives of the seventh Bossard generation address the issue of their future relationship with the company.

At the same time, the board and executive committee subjected the business strategy to a thorough analysis. They reached the following conclusions: The Group is to continue to concentrate on fastening technology



Dr. Thomas Schmuckli



Dr. Kurt Reichlin

with its three main pillars of product, engineering and logistics. It will also continue to standardize the business processes worldwide and specifically focus on the needs of industrial companies with multinational operations. Up to now, geographic diversification was achieved through acquisitions and their subsequent integration into the Group. Now that Bossard has built up a presence in the main industrial markets through its acquisitions over the past few years, future company development will essentially be the result of internal growth. However, this does not mean that smaller acquisitions will not be made if they are triggered by specific customer requirements. The strategic aim now is to strengthen our unique global market presence through targeted cross-border acquisition of customers. The demand for global supply solutions is growing and we are ideally positioned to meet this demand.

We will continue to abide by the principles of sustainability and solidarity that have guided our actions for decades, and will reject any opportunities for quick profits that run counter to our basic strategy. This global presence prompted a reexamination of our corporate image. The new logo, an amalgam of classical elegance and innovative flexibility, reflects the way we see ourselves optimal. At the same time we are simplifying the uniform application of our corporate image in our globally active company. The fact that this has resulted in a certain similarity with the company logo used up to the 1970s may be a coincidence, but it can also be regarded as a further example of a skilful blend of the traditional and the modern.

## 175 Years of Bossard

The principles mentioned above are also central in this year's company jubilee. On September 15, 2006, it will be 175 years ago that Kaspar Bossard-Kolin founded an

ironmonger's store in the Kolinhaus in Zug, Switzerland. For more than one hundred years this store was primarily local in its activities. In 1925, when Walter Bossard joined the company as a representative of the fifth generation, there were fewer than ten employees. In the 1930s and 1940s, the scope of operations gradually expanded. During and after the Second World War, the focus was increasingly placed on fasteners. In 1961 the company had 100 employees and sales of CHF 20 million. In 1981, when the company celebrated its 150<sup>th</sup> anniversary, the number of employees had reached 550 and sales had grown to CHF 125 million. The focus in the 1980s and 1990s was on internationalization. The sixth generation, with Peter Bossard as chairman and Heinrich Bossard as CEO, opened up the company for third-party shareholders and laid the foundations for the company's present-day image, a company that is a unique worldwide supplier of services related to fastening technology. The management concept pursued by Bossard for decades is also unique: As early as 1956 a policy of profit-sharing for our employees was introduced. Right up to the present day the approach to stakeholders both inside and outside the company has been based on a very specific blend of innovation and tradition, on a strong sense of responsibility for company staff, and on assessing conventional matters against the possibilities of unconventional action. The respect the Bossard families showed for the responsibility inherent in owning a company proved to be of major importance. Shortly after taking office at the end of the 1970s, the representatives of the sixth generation addressed the issue of passing on the company to the next generation. A concept was developed and an approach to succession defined. This allowed the company to maintain its freedom of action even after the assassination of Peter Bossard during the attack on the government building in Zug in 2001 and



Edwin Huber



Rolf E. Thurnherr



Helen Wetter-Bossard



Dr. Beat E. Lüthi

the death of Heinrich Bossard in an accident in New Zealand at the end of 2004.

## Proposals for Election to the Board of Directors

This careful planning for the future was already obvious a year ago with the rapid return to entrepreneurial management continuity, and it is also reflected in the choice of two new members which the board will propose for election at the next annual general meeting of shareholders: Instead of Edwin Huber, who will retire, Erica Jakober is being proposed to represent the interests of Bossard's employees on the board. Edwin Huber was elected to the board in 1979. He is extremely skilled in safeguarding the interests of the employees, though he never lost sight of the overriding needs of the company. He has certainly earned our thanks and those of the Bossard employees for his single-minded and committed approach to his work on the board. Erica Jakober, proposed by Bossard's employee committee, last served as head of human resources in Bossard Switzerland. She joined Bossard in 1995 and took over the management of the employee pension trust of Bossard AG from Edwin Huber as of January 1, 2006. By maintaining the institution of employee representation in the top management body, the board is abiding by the articles of incorporation which state that "as a rule" one of its members should be an employee representative. However, it is also continuing a Bossard tradition - as described earlier in this text - because this is one of the features that has shaped Bossard's management style with regard to employee relations within the Bossard Group.

To replace Heinrich Bossard who died in an accident in December 2004, the board of directors will also propose to the general meeting of shareholders the election of Anton Lauber as a new member of the board. Anton Lauber has a degree in mechanical engineering and, since 1996, has been CEO an delegate of the board of the Schurter Group, domiciled in Lucerne, with operations in the fields of electrical engineering and electronics. Additionally, since 1998, he has been a member of the executive committee and of the board of directors of Schurter Holding AG. Schurter is a family-owned company founded more than 70 years ago and currently has some 1,200 employees. Its vision and values are very similar to those of the Bossard Group. With this new member the board will enhance its technical know-how and will again have its full complement of members, having lacked one after the death of Heinrich Bossard in an accident at the end of 2004.

Both new members of the board will serve for two years until the entire board is reelected at the annual general meeting in spring 2008.

## Our thanks

The board of directors and the executive committee would like to thank all our employees for their efforts and commitment in a year that was certainly as successful as planned but also a year shaped by exceptional circumstances. Our thanks also go to all our customers and business partners for their loyalty.

We are looking forward to welcoming you to our annual general meeting on Wednesday, April 19, 2006. Apart from the elections mentioned above, there are no extraordinary items on the agenda.

Dr. Kurt Reichlin Chairman

David Dean CEO

## Bossard is still Bossard

For many years now the seventh Bossard generation has been addressing the issue of its voting majority and the responsibilities involved. It is established practice for the executive generation to provide their offspring with an early insight into the Group's business activities so that they become aware of the rights and duties of members of a family that is the principal shareholder in a company. In our case the vehicle for this is Kolin Holding AG, in which the Bossard families hold the registered shares. For many years now we have regularly been invited to join in the discussion and exchange of information. That is why we have been aware of the succession plans for many years. Such plans had to be made, if only because it had become apparent that with this seventh generation numerous family members would become shareholders a first in the history of the company. Thus when Dr. Jost Grob-Bossard reached retirement age and resigned from the board of Bossard Holding AG in 2000, he was replaced by Dr. Thomas Schmuckli-Grob - a member of the seventh generation - in accordance with the longterm plans which we had all approved.

Although the two tragic strokes of fate in the family did not affect the plans in personnel terms, the related time schedules had to be jettisoned. In 2002, the general meeting of Bossard Holding AG elected Helen Wetter-Bossard to the board to succeed Peter Bossard, who had been killed in an attack on the government building in Zug. The unexpected death in an accident in December 2004 of CEO Heinrich Bossard, who would have served as chairman of Bossard Holding AG during the changeover from the sixth to the seventh generation, again confronted us with a new situation.

With such decisive changes it was up to us to take over responsibility and to reexamine the defined family strategy. It was necessary to find answers to fundamental questions: Should the seventh Bossard generation continue to maintain the Group as an autonomous and independent company and retain its voting majority? In case of a positive reply, what duties would that entail? What should we do about family members of our generation who, for perfectly legitimate reasons, did not wish to hold shares but, instead, wanted to make their own way in the world?

These questions have now been answered. The family shareholders intend to maintain the Bossard Group as an autonomous and independent family business, and to retain the voting majority with the present shareholding structure. We want to actively carry on the tradition of upholding such principles as social responsibility with regard to our employees and ethical business practices. In line with a "business first" approach, company interests must take precedence over family interests should conflicts arise. We will confine any controversial discussions to Kolin Holding AG. Our approach to return on investment will continue to be optimization rather than maximization. The necessary financial means will be left in the company. For its part, Kolin Holding AG has been structured financially in such a way that, on the one hand, it can support the growth of Bossard Holding AG by contributing financially towards a capital increase and, on the other, it can pay out family members who wish to sell their shares.

We are also committed to supporting family members who meet the personal and professional requirements to take over a strategic or operational management function and are prepared to take up the entrepreneurial challenge. At the present time, the following family members are actively involved in Bossard Holding AG: Thomas Schmuckli-Grob (doctorate in law, born 1963) and Helen Wetter-Bossard (bachelor of law, born 1968) sit on the board of Bossard Holding AG, Beat Grob (bachelor of law, MBA, born 1962) serves as CEO of Bossard Switzerland, Andreas Bertaggia-Bossard (studying for an MBA, born 1969) is employed in Group strategic procurement and Daniel Bossard (doctorate in economics, born 1970) serves as CEO of Bossard Denmark. Family members must have the same high qualifications as external management personnel. We are aware that the company can only be successful in the long-term if it is also attractive for top external managers. That is why our long-term approach is to offer them clearly defined career perspectives.

Individual investors may still see our capital structure as an impediment to purchasing our shares. However, it is one of the Bossard family's principles that if, after an indepth assessment of the situation, a certain direction has been defined, then this will be applied consistently and independently. In future, too, we want to remain predictable in this respect, not least because of the positive reactions of all stakeholders to this basic attitude. We are convinced that, even in a changing world, we can promote the welfare of our company without abandoning our social and ethical principles.

Bossard is still Bossard!

The shareholders of Kolin Holding AG, who represent the sixth and seventh Bossard generation:

Susy Grob-Bossard Thomas Grob Susanne Grob Schmuckli Beat Grob

Heidy Bossard Monika Bossard Haisley Christoph Bossard Helen Wetter-Bossard Katharina Bertaggia-Bossard

Silvia Bossard Christine Schnarrenberger-Bossard Daniel Bossard

# More Room in the Galley





Today shipbuilders face a real challenge: The market is calling for boats which allow a comfortable life at sea but still ensure high sailing performance together with optimal safety. Fastening elements by Bossard with high stability and resistance against corrosion can withstand wind, water and weather, and thus meet the very highest quality standards for seaworthiness.

## Review of 2005

## Robust growth and record profit

Our optimistic market expectations for fiscal year 2005 have been confirmed; this applies equally to our sales and our profit forecasts.

Apart from clear sales growth in Asia, the company also reported higher sales in America. Despite weaker demand in Europe in the last four months of 2004 and the varied macroeconomic indicators at the beginning of the reporting year, the year commenced positively – with the exception of the European market. However, earnings in Europe in the last four months of 2005 picked up well.

In 2004 the industrial upswing was noticeable in the group, especially on the procurement side. This led to price increases, but also to clearly higher procurement and process costs. The situation has now stabilized, though the effects of higher prices were still felt in 2005.

## Improvements in Productivity through Targeted Investments

In the reporting year substantial investments were made in logistics and business processes. The main focus was on America: Four business centers were relocated to one new office and warehouse complex, which took up operations in the reporting year. Although 8,000 tons of material were moved in 400 fully loaded trucks, there were no visible delays in supply nor any significant interruptions in production on the customer side. Additionally, we implemented three major changes in our IT systems. Bossard's Standard ERP system was successfully launched in America and in France, and a new warehousing system was taken into operation in Switzerland.

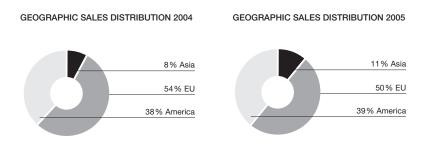
In 2005 we continued to implement our strategy of investing in markets with high growth and earnings

potential – particularly in Asia and Eastern Europe. Our market success shows that this is the right approach: There was again above average growth of sales in Asia. And in Eastern Europe we strengthened our market presence in a strategically important market through the acquisition of Sal-Pol Sp.Z o.o. This Polish company allows us to market our core services – technical support and logistics services – even more actively in Eastern Europe.

# Focus on Core Competencies and a Successful Alliance

Because we want to focus consistently on our core business - fastening technology, we sold Sigma AG with its assembly automation operations in the reporting year. Moreover, Bossard Germany GmbH was sold to the Böllhoff Group. With this sale the two leaders in fastening technology, Böllhoff and Bossard, can concentrate even better on their complementary geographic strengths. Additionally, both companies benefit from the synergies arising from the strategic alliance, 2-B-global, which they entered into in July 2004. Through this cooperation, each of the two companies can - in their strategic markets - provide more comprehensive, custom tailored and efficient services for industrial customers with multinational operations. As anticipated, the alliance is developing positively for both parties to the agreement. As a result of their joint offer, a major new customer with multinational presence was acquired in 2005. Bossard has also benefited from the alliance with new supply agreements in China.

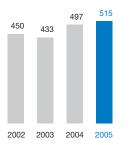
- growth in all strategic markets
- improved market presence in Eastern Europe
- more efficient business processes in America and in France
- 2-B-global alliance with Böllhoff Group developing well
- highest consolidated profit in the company's history



## **Profit Expectations Confirmed**

The renewed strong growth of net income in 2005 is very satisfactory. The increase of almost 15 percent is clearly higher than the increase in sales revenues of 3.5 percent or, adjusted for the acquisition and divestment of participations, of 6.8 percent.

#### SALES IN CHF MILLION



## Focus: Financial Development

Development of Sales and Gross Profit Sales for 2005 amounted to CHF 515 million, up 3.5 percent on the prior year. Adjusted for the divestment of Sigma AG (sold January 1, 2005) and of Bossard Germany GmbH (sold May 1, 2005) as well as of the acquisition of Sal-Pol Sp.Z o.o. (acquired September 1, 2005) sales in Swiss francs rose by 6.8 percent and in local currencies by 6.2 percent.

				CHANGE
IN CHF MILLION	2005	2004	IN CHF	IN LC
Europe	257.2	252.0	2.1%	1.9%
America	200.4	187.3	7.0%	6.6%
Asia	56.4	42.1	34.0%	29.0%
Group	514.0	481.4	6.8%	6.2%

Growth in America and Asia was again more pronounced than in Europe. In America sales rose by 7 percent, in Asia by 34 percent. There were two main contributors to the gratifying sales improvement in Asia: Sales in India were up 53.1 percent and in China 40.9 percent. Above average sales growth was also reached in Thailand with 34.1 percent and in Malaysia with 28.8 percent.

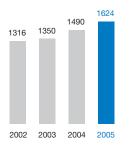
Although the business environment was hardly dynamic, sales rose in greater Europe by 1.7 percent. Despite slow demand between January and end August 2005 - only 0.3 percent up on the prior year business picked up noticeably in the last four months of the year. Sales distribution by region shows a shift in favor of America and Asia. The share of sales generated in Asia increased from 8 percent to 11 percent, that of America from 38 percent to 39 percent. Business development in Europe was less lively: The share of total sales fell from 54 percent to 50 percent. On the one hand, this is partially attributable to overall sluggish demand, but also to the divestment of Sigma AG and Bossard Germany GmbH. On the other hand, this good development in America and Asia demonstrates that our investments in these strategically important markets are increasingly bearing fruit.

## Gross Profit with Development Potential

In 2005 the gross profit margin amounted to 35.5 percent, 0.9 percentage points lower than in the prior year. The reason for this percentage points decrease is primarily the result of developments on the procurement markets. The industrial upswing on occasion led to consider-

- sales up almost 7 percent against prior year
- higher growth and earnings in America and Asia
- good development in Eastern Europe
- record consolidated net profit of around CHF 21 million
- equity ratio at a healthy 43.7 percent

#### DEVELOPMENT OF THE NUMBER OF EMPLOYEES



able increases in prices, which could only be partially passed on to the customers. In the meantime, however, prices on the procurement markets have stabilized.

### Development of Operating Expenses

Adjusted for the acquisition and divestment of investments, operating expenses excluding depreciation and amortization were up 6.4 percent on the prior year. A major cost factor was the steady opening up of growth markets in Asia and Eastern Europe, with some 60 percent of the increase attributable to these regions alone. This dynamic growth is reflected in the worldwide personnel figures: Compared to the prior year, the number of employees in Asia and Eastern Europe together rose by 44 percent to 563. At the end of 2005 Bossard employed 1,624 people worldwide.

A further major cost item was investments to optimize the logistics and business processes in America and in France. The launch of Bossard's Standard ERP system and the construction of a new warehouse in America generated costs which will allow us to make sustainable improvements in productivity.

### **Operating Result (EBIT)**

Compared to the prior year, the group's operating result increased from CHF 27.2 million to CHF 31.1 million. At the same time, the operating margin rose from 5.7 percent to 6.3 percent. Although this is still below our medium-term target of 8 percent, it is a further step in the right direction. It is also very satisfactory that both America and Asia contributed equally to the improved operating result. After an operating loss of CHF 1.3 million in 2004, America contributed an operating profit of CHF 2.8 million in the reporting year. Moreover, the implementation of Bossard's Standard ERP system and the centralization of the former four warehousing locations have created a basis on which further profitability improvements can be achieved over the next few years. Asia's operational profit contribution also increased - from CHF 0.5 million to CHF 2.5 million, and this despite substantial investments to open up the market. Conversely, the EBIT contribution from Europe fell from CHF 28 million to CHF 25.8 million. Various factors led to this lower operating result, such as margins, expansion to Eastern Europe, costs for IT adjustments as well as centralization of various warehouse locations in France.

### **Financial Result**

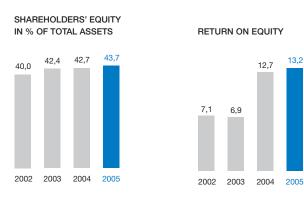
Financial expenses rose from CHF 4.2 million in 2004 to CHF 4.7 million. This is partially due to higher interest payments resulting from the higher net debt, and partially to lower interest income. Compared to the prior year, average interest on loans rose marginally from 3.6 percent to 3.7 percent.

### Taxes

Compared to the prior year, the tax rate rose by 0.3 percentage points to 21 percent. The reason for this increase is lower tax-loss carry-forwards and differing



Hinten, v. l.: Scott W. Mac Meekin Peter Furrer Peter Vogel Peter Erlangsen Vorne, v. l.: Julius Brun David Dean Stephan Zehnder



regional earnings development. In absolute terms, taxes rose from CHF 4.7 million to CHF 5.5 million.

### **Corporate Result**

With a net profit of CHF 20.9 million, Bossard Group reached a new record result in the reporting year, surpassing the 1999 record by CHF 1.3 million. Compared to the prior year, net profit in 2005 was up by CHF 2.6 million, an increase of almost 15 percent.

#### Balance Sheet and Cash Flow Statement

Compared to 2004, total assets rose by CHF 42.2 million or 12.2 percent. The main increases were in net working capital and investments in fixed assets. The fact that the exchange rate of the U.S. dollar was noticeably higher than in the prior year also impacted on the balance sheet total. Financing the investments as well as net working capital led to an increased net debt of CHF 123.2 million. Despite this, the equity ratio rose by one percentage point and is still at a very healthy 43.7 percent. The group's gearing (net debt/equity) of 0.7 remained at the prior year's level. Given the increase in receivables and inventories, the cash flow from operating activities fell from CHF 33.2 million to CHF 11.4 million. This is attributable to higher business volume and a somewhat lower turnover of average total assets. Investments in fixed assets amounted to CHF 20.4 million, noticeably higher than the average for the past few years. A major share - around CHF 10.0 million - was required for the new administrative and warehousing complex in America, which was taken into operation in the middle of the reporting year. The remaining investments were earmarked for replacements in fixed assets or used for infrastructure enhancements and operating materials in connection with our market expansion in Asia and Eastern Europe. Moreover, an 80 percent holding was acquired in the Sal-Pol Sp.Z o.o. company in Poland. Conversely, the Group companies Sigma AG and Bossard Germany GmbH were sold. Net investments in the reporting year amounted to CHF 13.7 million, CHF 4.8 million lower than in 2004. The noticeably higher capital employed in net working capital and the high investments led to a negative free cash flow of CHF 11.5 million in the reporting year.

For the current year we anticipate:

- renewed above-average growth in Central Europe and Asia

- further productivity improvements as a result of investments made in 2005

- an increased profit that is again proportionally higher than sales growth

## Forecast for 2006

## **Robust Demand with Growing Profit**

For the 2006 business year we expect a favorable economic climate worldwide.

With regard to regional developments, the available indicators and the development trends suggest that we will again have above-average growth in Asia, particularly in China and India, our strategic development markets. In 2006 they should continue to benefit from the relocation of industrial capacities from the West. This strengthens us in our strategic focus of making targeted investments in countries with high growth potential. In these regions - especially in Asia and Eastern Europe - we will continue our policy of opening up markets and enhancing our market presence. Unlike the past business year, growth in America will probably remain modest - a forecast that is in line with customer expectations. The higher demand in Europe in the last four months of 2005 is likely to continue. This gives us confidence and we anticipate noticeably stronger growth in this region in 2006 – though with Central and Eastern Europe as the main contributors.

Our target for 2006 is to turn the investments made so far into earnings. On the one hand, this means increasing productivity further and, on the other, intensively utilizing our unique global market presence within our sector of industry to show industrial companies with international operations that there are clear advantages in opting for our products and services in the fastening technology sector.

Given the economic prospects and our performance targets, we are once again aiming at a profit increase in 2006 which will be higher than sales growth.

# No Progress without Measuring Instruments





Highly sophisticated precision instruments are required for really accurate weighing, measuring and recording. Their electronic and mechanical components work on the basis of continuous, interactive contact. Special articles with features well beyond recognized standards are used daily in the service of research and development. Additionally, Bossard supplies a logistics concept to manage C parts efficiently. 20

## Intelligent Solution for High Productivity

Reducing manufacturing costs, participating in developing technical innovations, improving service quality, higher productivity – Bossard's approach to fostering the success of their industrial customers varies, but the result is always the same: Their competitive position is strengthened and their service quality enhanced – worldwide.

Our customers know that Bossard will provide the most suitable fasteners and fastening elements irrespective of time or place. Professional technical support in matters of construction and assembly (engineering) and sophisticated process automation (logistics) make this full-service offer unique in the world of fastening technology. This creates something like a "magical aura" around the seemingly banal fastener. Bossard's customers have another expression for it: "Bossard services create value added".

## Our three Level Concept:

## Products, Engineering and Logistics

Because our relations with our customers go back many years, we understand their technical and commercial needs. This allows us to propose products, services and custom-tailored solutions which are economic, reliable and practical, have development potential and reduce competitive and cost pressure. Bossard's three level concept approach is our customers' gain.

## Products: Simple and Reliable Procurement Worldwide with Consistent Quality

We have been in the business of fasteners and fastening elements for 175 years and, with particular focus on high quality and guaranteed supply, we have built up a global procurement network of highly qualified manufacturers. This means that there are always a number of alternative suppliers for every item. Our close-knit distribution network with several interlinked locations ensures that the price, availability and quality ratio worldwide is exceptional. Bossard's product documentation is considered the benchmark in the industry. Not only is this documentation available in printed form in various languages, but also online at all times. Ours is the first company in this industry to meet the ISO 9000 quality assurance criteria worldwide. This, and other countryspecific certifications create confidence and thus allow our customers to dispense with costly checks and tests. For corporations with multinational operations it is particularly important to know that they can rely on receiving the same consistent high quality.

## Engineering: Better Products, Lower Costs

If there is timely consultation with fastening technology specialists when a new product is being developed, substantial costs can be eliminated during production and assembly. Our engineers analyze where the number of parts can be eliminated through optimizing the range, and where multifunctional parts can simplify production and assembly. We make recommendations on suitable materials and anti-corrosion measures, provide guidance on protecting fastenings and give advice with regard to optimal assembly conditions. For our customers this leads to sustainable quality enhancement of their end products and, at the same time, optimizes costs.

## Logistics: Higher Productivity, Lower Inventories

Studies have shown that the price of a fastening element only accounts for roughly 15 percent of the total cost of a fastening. The remaining 85 percent are invested in

Products	Engineering	Logistics		
convenient secure procurement, consistent quality worldwide	better products and lower production costs	higher productivity, lower inventories		
comprehensive support, everywhere and locally				

technology and logistics. All our products and services are based on this "15/85 rule". Bossard helps to reduce or eliminate costs along the entire supply and valueadded chain. Our specially developed logistics systems simplify procurement, reduce inventories and the number of suppliers and provide an assured line of supply. One of these development with considerable potential is our SmartBin system: Sensors continually monitor the level in the bins and, when required, automatically trigger a replenishment order. SmartBin is based on know-how acquired from proven systems used for more than ten years, such as our kanban two-bin system (Boss2bin), kanban barcode (BossCode) and kanban card (BossCard).

All these developments are ongoing; the latest is Bossard Inventory Management (BIM). It is our answer to the worldwide trend towards full C part management.

## Bossard Terminology

- 15/85 rule: Experience in industry has shown that from the customer's perspective only 15 percent of the total cost is attributable to a fastening element. The remaining 85 percent is generated through procurement, control, warehousing, pre-assembly and assembly preparation work, and assembly.
- SmartBin: Fully automatic system that uses sensors to continually monitor the inventory level and automatically triggers a replenishment order when the reorder level is reached.
- BIM: Bossard Inventory Management, the comprehensive management system for C parts.

# Farmers are Stepping on the Gas





The volume of horsepower on fields throughout the world is growing visibly. More and more farmers are using bigger machines with better performance. Durable and firm fastenings are essential to guarantee such performance. Bossard's sophisticated logistics not only supplies manufacturers with C parts, but also makes a decisive contribution to maintaining Bossard's worldwide service. 24

## The Magic of a Sustainable Corporate Policy

Bossard nurtures its relationships. A corporate policy focusing on economic, social and ecological responsibility brings added value for all stakeholders.

## Recognized as an Attractive Employer

Social responsibility goes back a long way in the Bossard Group. Its corporate culture is based on mutual respect and trust: The employees are aware of management's long-term targets and strategy – management at all levels understands the employees' targets and expectations. Such transparent relations serve to foster creativity and efficiency. A policy of equality among genders is a matter of course and compensation is based on performance. We consider that economic success is primarily generated by our employees at all levels – in other words, we want to empower them to generate success and to participate in it.

#### Interdisciplinary further Training for our Employees

We set great store by interdisciplinary further training because a sound grasp of internal processes fosters mutual understanding, tolerance and an intelligent work ethic.

A clear grasp of Bossard's full range of products and services is an absolute must for all our employees. Our interactive online training program, BossTrain, keeps pace with individual requirements and provides the latest information on modern fastening technology on a step-by-step basis.

## Care in Selecting Business Partners and Investing Financial Resources

We expect sustainable top performance from our suppliers and believe that this can be achieved through good business relations, the same high quality standards and a fair price policy. The result is a unique global procurement network providing access to the very best solutions. Our maxim is: Long-term sustainability takes precedence over quick profits. This means that we handle our resources professionally and with care, thus ensuring that our investors receive a fair yield. It is not the short-term result that counts but sustainable increase in value.

#### Contribution to Society and the Environment

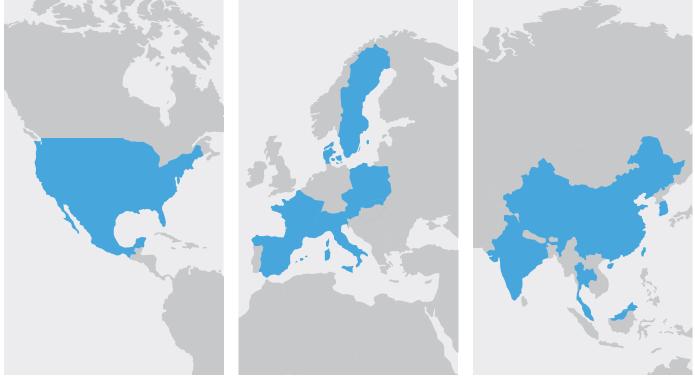
Like all companies we are dependent on favorable conditions in our business environment. We see ourselves as a company whose activities are designed to impact positively on our social and ecological environment.

## Bossard's e-training

Bossard's BossTrain interactive training program gives our employees the opportunity to study the subject of fasteners and fastenings. The material is presented in three sections: Basic information, marketing, technology. There is a test after each section. All employees are required to complete the basic information section.

## Bossard Supplies Customers Worldwide

Operationally independent business units use common principles and systems to provide services of consistent quality. Unlike our competitors, we have strong representation in Europe, in America and in Asia. In markets where we have no companies of our own we serve our customers via alliance partners selected because their skills complement ours.



AMERICA MEXICO USA

## EUROPE

AUSTRIA CZECH REPUBLIC DENMARK FRANCE ITALY POLAND SLOVAKIA SPAIN SWEDEN SWITZERLAND

#### ASIA CHINA INDIA MALAYSIA SINGAPORE SOUTH KOREA TAIWAN THAILAND

Current contact addresses from A like Appleton to Z like Zug are available under www.bossard.com

# More Speed, more Performance, and Punctual





Distances of up to ten times the circumference of the earth per year, extreme weather conditions, high acceleration and stopping power, and a haulage weight of up to 2,200 gross registered tons: These are the stresses and strains to which trains are exposed. Consequently, the highest demands are made on the countless fastening elements by Bossard used in a train – for the safety and comfort of the passengers. 28

# Sharing Know-how and Experience

## **Fastener Catalogue**

 Bossard's catalogue: the standard work for fastening technology, is available in hard copy and online

## e-solutions

- BossShop: the online catalog, which includes the chance of placing orders online
- Smart Purchasing: paperless shopping; Suppliers offer their products over the internet – our buyers evaluate the bids electronically (password protected)
- BossTrain: e-Learning software for Bossard employees, set up to widen the know-how about our products
- BossCAD: the electronic CAD library on fastening technology
- BossCalc: calculation software to optimize the design of screwed connections
- Partner Page: an extranet for our customers, to allow them to exchange documents and information (login required)
- SmartBin: fully-automatic system which uses sensors to continuously monitor inventory status and which can automatically place an order when the need arises
- BIM: Bossard Inventory Management, the comprehensive management system for C parts

## **Bossard Internet Portal**

- Information on products and services
- Online ordering of documentation
- Contact addresses for specialists at headquarters and locally
- Information on Bossard Group

## **Technical Information**

- Thema B: technical information on special aspects of fastening technology; practice related, open, professional:
  - Securely fastened joints
  - Corrosion resistant fastened joints
  - Multifunctional fastening technology
  - Cost saving potentials in logistics
- Product literature: technical documentation and product range overview of numerous products
- Technical seminars: platforms where experience and expertise in terms of assembly methods, material issues, cost saving potentials is exchanged with our partners

## **Technical Testing**

- Testing and measuring laboratory: a laboratory with ISO/IEC 17025 accreditation to verify material, mechanical properties and product standard requirements
- Chemical analyses: to test the chemical composition of metallic materials using a spectrometer
- Torque evaluation: to assure assembly requirements; we apply torque measuring equipment specially developed for Bossard
- Mechanical property/material testing: to verify tensile strength, hardness, corrosion protection and plating thicknesses, etc.

For further information and to order printed matter: www.bossard.com

FINANCIAL REPORT



## Content

Consolidated Balance Sheet	02
Consolidated Income Statement	03
Consolidated Statement of Changes in Equity	04
Consolidated Cash Flow Statement	05
Notes to the Consolidated Financial Statements	06
Report of the Group Auditors	26
Bossard Holding: Balance Sheet	27
Bossard Holding: Income Statement	28
Bossard Holding: Notes to the Financial Statements	29
Bossard Holding: Report of the Statutory Auditors	30
Corporate Governance	31
Investor Information	42
Important Dates	45
Board of Directors and Management	46

## Consolidated Balance Sheet

IN CHF 1,000	NOTES	31.12.2005	%	31.12. 2004	%
Assets					
Current assets					
Cash and cash equivalents	4	10,019	2.6	6,766	2.0
Accounts receivable, trade	5	81,139	21.0	71,976	20.8
Other receivables and prepaid expenses	6	8,061	2.1	7,237	2.1
Inventories	7	154,488	39.9	141,482	41.0
		253,707	65.6	227,461	65.9
Long-term assets					
Property, plant and equipment	8	75,497	19.5	65,136	18.9
Intangible Assets	9	54,342	14.0	48,791	14.2
Financial Assets	10	3,461	0.9	3,415	1.0
		133,300	34.4	117,342	34.1
Total assets		387,007	100.0	344,803	100.0
Liabilities and shareholders' equity Current liabilities					
Accounts payable, trade		44,677	11.5	46,239	13.4
Other liabilities and accrued expenses	11	21,620	5.6	22,857	6.6
Current tax liabilities		7,176	1.9	6,952	2.0
Short-term debts	12	77,159	19.9	56,451	16.4
		150,632	38.9	132,499	38.4
Long-term liabilities					
Long-term debts	13	56,086	14.5	54,469	15.8
Other liabilities	10	4,071	1.1	3,829	1.1
Provisions	14	1,890	0.5	2,053	0.6
Deferred taxes	15	5,019	1.3	4,669	1.4
	10	67,066	17.4	65,020	18.9
Total liabilities		217,698	56.3	197,519	57.3
				,	
Shareholders' equity					
Share capital	16	32,000	8.3	32,000	9.3
Retained earnings an other reserves		132,776	34.3	112,414	32.6
		164,776	42.6	144,414	41.9
Minority interest		4,533	1.1	2,870	0.8
Total shareholders' equity		169,309	43.7	147,284	42.7
Total liabilities and shareholders' equity		387,007	100.0	344,803	100.0

The notes on Page 6 to 25 build an integral part of the financial statements.

## Consolidated Income Statement

Net sales         497,084         480,534           Cost of goods sold         314,523         299,740           Gross profit         182,561         180,794           Personnel expenses         21/22         100,438         100,370           Sales, marketing and administration expenses         22,449         20,316           Other operating expenses         23         17,887         19,582           EBITDA         41,788         40,526           Depreciation and amortization         24         10,657         13,356           EBIT         31,131         27,170           Financial expenses net         25         4,746         4,199           Income before taxes         26,385         22,971           Taxes         15         5,534         4,749           Net income         20,851         18,222           Attributable to:         Shareholders' Bossard Holding AG         19,642         17,588           Minority interest         1,209         634           NCHF         2005         2004           Earnings per bearer share – basic 1         26         6,57         5,99	IN CHF 1,000	NOTES	2005	2004	
Net sales         497,084         480,534           Cost of goods sold         314,523         299,740           Gross profit         182,561         180,794           Personnel expenses         21/22         100,438         100,370           Sales, marketing and administration expenses         22,449         20,316           Other operating expenses         23         17,887         19,582           EBITDA         41,788         40,526           Depreciation and amortization         24         10,657         13,356           EBIT         31,131         27,170           Financial expenses net         25         4,746         4,199           Income before taxes         26,385         22,971           Taxes         15         5,534         4,749           Net income         20,851         18,222           Attributable to:         Shareholders' Bossard Holding AG         19,642         17,588           Minority interest         1,209         634           NCHF         2005         2004           Earnings per bearer share – basic 1         26         6,57         5,99	Gross sales	29	514,943	497,314	
Cost of goods sold         314,523         299,740           Gross profit         182,561         180,794           Personnel expenses         21/22         100,438         100,370           Sales, marketing and administration expenses         22,448         20,316           Other operating expenses         23         17,887         19,582           EBITDA         41,788         40,526           Depreciation and amortization         24         10,657         13,356           EBIT         31,131         27,170           Financial expenses net         25         4,746         4,199           Income before taxes         26,385         22,971           Taxes         15         5,534         4,749           Net income         20,851         18,222           Attributable to:         Shareholders' Bossard Holding AG         19,642         17,588           Minority interest         1,209         634           IN CHF         2005         2004           Earnings per bearer share – basic <sup>11</sup> 26         6,57         5,99	Sales deductions		17,859	16,780	
Gross profit       182,561       180,794         Personnel expenses       21/22       100,438       100,370         Sales, marketing and administration expenses       22,448       20,316         Other operating expenses       23       17,887       19,582         EBITDA       41,788       40,526         Depreciation and amortization       24       10,657       13,356         EBIT       31,131       27,170         Financial expenses net       25       4,746       4,199         Income before taxes       26,385       22,971         Taxes       15       5,534       4,749         Net income       20,851       18,222         Attributable to:       19,642       17,588         Minority interest       1,209       634         INCHF       2005       2004         Earnings per bearer share – basic "       26       6.57       5.99	Net sales		497,084	480,534	
Gross profit       182,561       180,794         Personnel expenses       21/22       100,438       100,370         Sales, marketing and administration expenses       22,448       20,316         Other operating expenses       23       17,887       19,582         EBITDA       41,788       40,526         Depreciation and amortization       24       10,657       13,356         EBIT       31,131       27,170         Financial expenses net       25       4,746       4,199         Income before taxes       26,385       22,971         Taxes       15       5,534       4,749         Net income       20,851       18,222         Attributable to:       19,642       17,588         Minority interest       1,209       634         INCHF       2005       2004         Earnings per bearer share – basic "       26       6.57       5.99	Cost of goods sold		314.523	299.740	
Sales, marketing and administration expenses       22,443       20,316         Other operating expenses       23       17,887       19,582         EBITDA       41,788       40,526         Depreciation and amortization       24       10,657       13,356         EBIT       31,131       27,170         Financial expenses net       25       4,746       4,199         Income before taxes       26,385       22,971         Taxes       15       5,534       4,749         Net income       20,851       18,222         Attributable to:       Shareholders' Bossard Holding AG       19,642       17,588         Minority interest       1,209       634         NCHF       2005       2004         Earnings per bearer share – basic <sup>10</sup> 26       6,57       5.99	Gross profit			,	
Sales, marketing and administration expenses       22,443       20,316         Other operating expenses       23       17,887       19,582         EBITDA       41,788       40,526         Depreciation and amortization       24       10,657       13,356         EBIT       31,131       27,170         Financial expenses net       25       4,746       4,199         Income before taxes       26,385       22,971         Taxes       15       5,534       4,749         Net income       20,851       18,222         Attributable to:       Shareholders' Bossard Holding AG       19,642       17,588         Minority interest       1,209       634         NCHF       2005       2004         Earnings per bearer share – basic. <sup>10</sup> 26       6,57       5.99					
Other operating expenses       23       17,887       19,582         EBITDA       41,788       40,526         Depreciation and amortization       24       10,657       13,356         EBIT       31,131       27,170         Financial expenses net       25       4,746       4,199         Income before taxes       26,385       22,971         Taxes       15       5,534       4,749         Net income       20,851       18,222         Attributable to:       Shareholders' Bossard Holding AG       19,642       17,588         Minority interest       1,209       634         IN CHF       2005       2004         Earnings per bearer share – basic "       26       6.57       5.99		21/22			
EBITDA       41,788       40,526         Depreciation and amortization       24       10,657       13,356         EBIT       31,131       27,170         Financial expenses net       25       4,746       4,199         Income before taxes       26,385       22,971         Taxes       15       5,534       4,749         Net income       20,851       18,222         Attributable to:       Shareholders' Bossard Holding AG       19,642       17,588         Minority interest       1,209       634         IN CHF       2005       2004         Earnings per bearer share – basic "       26       6.57       5.99	Sales, marketing and administration expenses		22,448	20,316	
Depreciation         24         10,657         13,356           EBIT         31,131         27,170           Financial expenses net         25         4,746         4,199           Income before taxes         26,385         22,971           Taxes         15         5,534         4,749           Net income         20,851         18,222           Attributable to:         Shareholders' Bossard Holding AG         19,642         17,588           Minority interest         1,209         634           IN CHF         2005         2004           Earnings per bearer share – basic "         26         6.57         5.99	Other operating expenses	23	17,887	19,582	
EBIT       31,131       27,170         Financial expenses net       25       4,746       4,199         Income before taxes       26,385       22,971         Taxes       15       5,534       4,749         Net income       20,851       18,222         Attributable to:       19,642       17,588         Shareholders' Bossard Holding AG       19,642       17,588         Minority interest       1,209       634         IN CHF       2005       2004         Earnings per bearer share – basic "       26       6.57       5.99	EBITDA		41,788	40,526	
EBIT       31,131       27,170         Financial expenses net       25       4,746       4,199         Income before taxes       26,385       22,971         Taxes       15       5,534       4,749         Net income       20,851       18,222         Attributable to:       19,642       17,588         Shareholders' Bossard Holding AG       19,642       17,588         Minority interest       1,209       634         IN CHF       2005       2004         Earnings per bearer share – basic "       26       6.57       5.99	Depreciation and amortization	24	10,657	13,356	
Income before taxes       26,385       22,971         Taxes       15       5,534       4,749         Net income       20,851       18,222         Attributable to:       Shareholders' Bossard Holding AG       19,642       17,588         Minority interest       1,209       634         IN CHF       2005       2004         Earnings per bearer share – basic <sup>10</sup> 26       6.57       5.99	EBIT		31,131	27,170	
Income before taxes       26,385       22,971         Taxes       15       5,534       4,749         Net income       20,851       18,222         Attributable to:       20,851       18,222         Shareholders' Bossard Holding AG       19,642       17,588         Minority interest       1,209       634         IN CHF       2005       2004         Earnings per bearer share – basic <sup>10</sup> 26       6.57       5.99			1 7 1 0	4.100	
Taxes       15       5,534       4,749         Net income       20,851       18,222         Attributable to:       20,851       18,222         Shareholders' Bossard Holding AG       19,642       17,588         Minority interest       1,209       634         IN CHF       2005       2004         Earnings per bearer share – basic <sup>10</sup> 26       6.57       5.99		20			
Net income         20,851         18,222           Attributable to:			20,385	22,971	
Attributable to:         Shareholders' Bossard Holding AG       19,642       17,588         Minority interest       1,209       634         IN CHF       2005       2004         Earnings per bearer share – basic 1       26       6.57       5.99	Taxes	15	5,534	4,749	
Shareholders' Bossard Holding AG       19,642       17,588         Minority interest       1,209       634         IN CHF       2005       2004         Earnings per bearer share – basic 11       26       6.57       5.99	Net income		20,851	18,222	
Shareholders' Bossard Holding AG       19,642       17,588         Minority interest       1,209       634         IN CHF       2005       2004         Earnings per bearer share – basic 1       26       6.57       5.99					
Minority interest         1,209         634           IN CHF         2005         2004           Earnings per bearer share – basic <sup>1)</sup> 26         6.57         5.99	Attributable to:				
IN CHF         2005         2004           Earnings per bearer share – basic <sup>1)</sup> 26 <b>6.57</b> 5.99	Shareholders' Bossard Holding AG		19,642	17,588	
Earnings per bearer share – basic <sup>1)</sup> 26 <b>6.57</b> 5.99	Minority interest		1,209	634	
Earnings per bearer share – basic <sup>1)</sup> 26         6.57         5.99			2005	2004	
		26			
	Earnings per registered share – basic <sup>11</sup>	26	1.31	1.20	

1) Earnings per share is based on the net income of Shareholder's Bossard Holding AG. There is no dilution effect.

The notes on Page 6 to 25 build an integral part of the financial statements.

# Consolidated Statement of Changes in Equity

	ISSUED	OWN	RETAINED EARNINGS AND	CUMUL. TRANSLAT.	SHARE- HOLDERS'	MINORITY	SHARE- HOLDERS'
IN CHF 1,000	SHARE CAPITAL	SHARES	RESERVES	DIFFERENCES	BOSSARD	INTEREST	EQUITY
Balance at Dec. 31, 2003	32,000	-2,683	130,066	-22,312	137,071	1,907	138,978
Change related to IFRS 2			-538		-538		-538
Balance at Jan. 1, 2004	32,000	-2,683	129,528	-22,312	136,533	1,907	138,440
Net income for the year			17,588		17,588	634	18,222
Dividend			-2,345		-2,345		-2,345
Treasury shares sold for option scheme	9	170	996		1,166		1,166
Change in scope of consolidation					-	789	789
Translation differences				-8,528	-8,528	-460	-8,988
Balance at Dec. 31, 2004	32,000	-2,513	145,767	-30,840	144,414	2,870	147,284
Balance at Jan. 1, 2005	32,000	-2,513	145,767	-30,840	144,414	2,870	147,284
Net income for the year			19,642		19,642	1,209	20,851
Dividend			-5,385		-5,385		-5,385
Treasury shares sold for option scheme	9	430	2,532		2,962		2,962
Change in scope of consolidation					-	115	115
Translation differences				3,143	3,143	339	3,482
Balance at Dec. 31, 2005	32,000	-2,083	162,556	-27,697	164,776	4,533	169,309

The notes on Page 6 to 25 build an integral part of the financial statements.

# Consolidated Cash Flow Statement

IN CHF 1,000	NOTES	2005	2004	
Cash flow from operations	28	11,444	33,196	
			007	
Interest received		736	926	
Interest paid		-5,167	-4,754	
Income taxes paid		-4,831	-5,062	
Net cash flow from operations		2,182	24,306	
Cash flow from investing activities				
Purchase of property, plant, equipment and computer software	8/9	-20,385	-16,847	
Sales price of investments	31	7,661	-	
Purchase price of investments	31	-2,407	-1,279	
Proceeds from sale property, plant and equipment		542	631	
Decrease/(increase) of loans and deposits		904	-994	
Net cash used for investing activities		-13,685	-18 489	
Free cash flow		-11,503	5,817	
Cash flow from financing activities				
Sale of treasury shares/employee options		2,264	560	
Increase of debts	12/13	22,325	1,337	
Dividends paid		-5,385	-2,345	
Cash flow from financing activities		19 204	-448	
Translations differences		-4,448	-4,467	
Change in cash and cash equivalents		3,253	902	
Cash and cash equivalents at Jan. 1		6,766	5,864	
Cash and cash equivalents at Dec. 31	4	10,019	6,766	
IN CHF 1,000		2005	2004	
Change in cash and cash equivalents		3,253	902	

IN CHF 1,000	2005	2004	
Change in cash and cash equivalents	3,253	902	
Increase of debt	-22,325	-1,337	
Increase of net debt	-19,072	-435	
Net debt at Jan. 1	-104,154	-103,719	
Net debt at Dec. 31	-123,226	-104,154	
Reconciliation of net debt			
Cash and cash equivalents	10,019	6,766	
Debt	-133,245	-110,920	
Net debt at Dec. 31	-123,226	-104,154	

The notes on Page 6 to 25 build an integral part of the financial statements.

# Notes to the Consolidated Financial Statements

#### Scope of Operations (1)

Bossard Holding AG, Zug, is the ultimate parent company of all entities within the Bossard Group of companies. Bossard is a leading distributor of fasteners and small component parts and a provider of related engineering and inventory management solutions to original equipment manufactures in three geographic regions: Europe, America and Asia.

#### Basis for the Preparation of the Consolidated Financial Statements (2)

The consolidated financial statements of the Bossard Group (hereinafter the Group) are based on the financial statements of the individual Group companies at December 31 prepared in accordance with uniform accounting policies. The consolidated financial statements have been prepared under the historical cost convention except for the revaluation of certain financial assets at market value, in accordance with International Financial Reporting Standards (IFRS), including International Accounting Standards (IAS) and Interpretations issued by the International Accounting Standards Board (IASB). The consolidated financial statements were approved by the Board of Directors of Bossard Holding AG on March 3, 2006.

The preparation of financial statements requires management to make estimates and assumptions that affect the amounts reported for assets and liabilities and contingent assets and liabilities at the date of the financial statements as well as revenue and expenses reported for the financial year. These estimates are based on management's best knowledge of current events and actions that the Group may undertake in the future. However, actual results could differ from these estimates.

#### Adoption of New and Revised International Financial Reporting Standards (IFRS) (2.1.)

In the financial year 2005, Bossard adopted all new and revised Standards and Interpretations that are relevant to its operations and effective for accounting periods beginning on January 1, 2005. Prior year comparative figures were reclassified where necessary to reflect the changes in the accounting standards. The adoption of these new and revised Standards and Interpretations has resulted in changes to the Group's accounting policies in the following areas:

#### IAS 1, Presentation of Financial Statements

This standard has affected the presentation of minority interest and other disclosures. Minority interest is now included in shareholders' equity in the consolidated balance sheet and no longer shown as a separate item.

#### IFRS 2, Share-Based Payment

IFRS 2 share-based Payment requires the recognition of share-based payments at fair value at the date of grant. The option scheme provided by Bossard to Group managers and members of the board of directors qualifies as a cash settled plan. The options are expensed at the date of grant under personnel expenses. The corresponding liability is hedged through purchases of own shares at fair value from the Swiss Exchange and reported as short-term dept. There is no issuance of shares and a related increase in a component of equity involved.

#### IFRS 3, Business Combinations

In 2005 the Group adopted the new standard and the revised standards IAS 36 and IAS 38. IFRS 3, Business Combinations, became effective as of April 1, 2004 for acquisitions and on January 1, 2005 for goodwill depreciation. This resulted in a change in the accounting policy for goodwill. Until December 31, 2004 goodwill was amortized on a straight line basis over its expected economic useful life, not exceeding a maximum of 20 years and assessed for an indication of impairment at each balance sheet date.

In accordance with the provisions of IFRS 3, the Group ceased amortization of goodwill as of January 1, 2005; accumulated amortization as at December 31, 2004 was eliminated with a corresponding decrease in the cost of goodwill. Goodwill is tested for impairment on an annual basis in the last four months of the year, when there are indications of impairment and, in the case

of newly acquired goodwill, before the end of the financial year in which the goodwill was acquired if there are indications that there is a potential loss of value.

The principal impact of the new Standard on the accounting for that transactions is the recognition of contingent liabilities that would not have been recognised separately from goodwill under the predecessor standards, IAS 22.

#### Other and Future Changes

Adopting IFRS 5, non-current assets held for sale and discontinued operations, as well as the other revised standards (IAS 2, 8, 10, 16, 17, 21, 24, 27, 28, 31, 32, 33, 39 and 40) did not result in substantial changes to Bossard's accounting policies. The revised IAS 21 (revised), effects of changes in foreign exchange rates, was early adopted.

Currently management is examining the influence on the Group's financial reporting of the following new standards as well as amendments and interpretations of existing standards which are not yet applicable for the Group (apply from January 1, 2006) and have therefore not yet been adopted: IAS 19 revised, IAS 39 revised, IFRS 1 revised, IFRS 4 revised, IFRS 6, IFRS 7, IFRIC 4, IFRIC 5 and IFRIC 6. Management anticipates that adopting the issued but not yet effective Standards and Interpretations will have no material impact on the financial statements of the Group.

# Principles of Consolidation (2.2.)

The consolidated financial statements include the financial statements of Bossard Holding AG as well as the domestic and foreign subsidiaries over which Bossard Holding AG exercises control. Group companies acquired during the year are included in the consolidation from the date on which control over the company is transferred to the Group, and are excluded from the consolidation as of the date the Group ceases to have control over the company. A list of the significant companies which are consolidated is given in note 36. December 31 represents the uniform closing date for all companies included in the consolidated financial statements.

The purchase method of accounting is used for capital consolidation. Profits on intercompany sales not yet realized through sales to third parties as at year-end are eliminated in the consolidation.

### Investment in subsidiaries

Investments in subsidiaries are fully consolidated. These are entities over which Bossard AG directly or indirectly exercises control. Control is the power to govern the financial and operating policies of an entity so as to obtain benefits from its activities. Control is presumed to exist when the parent owns, directly or indirectly through subsidiaries, more than half of the voting power of an entity unless, in exceptional circumstances, it can be clearly demonstrated that such ownership does not constitute control. Under the full consolidation method, 100 percent of assets, liabilities, income and expenses are included. The interests of minority shareholders in equity and net income or loss are shown separately in the balance sheet and income statement. Intercompany balances (incl. unrealized profit on intercompany inventories), and transactions are eliminated in full. Profits on intercompany sales not yet realized through sales to third parties as at year end are eliminated in the consolidation.

#### Investments in associates

Investments in associates are accounted for using the equity method of accounting. These are entities in which Bossard has significant influence and which are neither subsidiaries nor joint ventures of Bossard. Significant influence is the power to participate in the financial and operating policy decisions of the investee but is not control or joint control over those policies (usually 20–50 percent of voting rights). Bossard did not own any investment in associates during the period under review.

### Investments in joint ventures

Investments in joint ventures are accounted for using the equity method of accounting. These are contractual arrangements whereby two or more parties undertake an economic activity that is subject of joint control. Joint control is the contractually agreed sharing of control over an economic activity, and exists only when the strategic financial and operating decisions relating to the activity require the unanimous consent of the parties sharing control. No joint venture was held by Bossard during the period under review.

#### Foreign Currency Translation (2.3.)

The consolidated financial statements are expressed in Swiss francs ("CHF"), which is the company's functional and presentation currency. The functional currency of each Group company is the applicable local currency.

Group companies translate assets and liabilities denominated in foreign currencies to the reporting currency using year-end exchange rates. Items which are hedged against exchange rate exposures are translated at the hedged rate of exchange. Translation differences in individual Group company accounts are included in the income statement as exchange gains or losses. For the purposes of consolidation, assets and liabilities of foreign Group companies reporting in currencies other than CHF are translated to CHF at year-end exchange rates, income and expense items are translated at the average exchange rate for the year, and the resulting translation differences are adjusted directly against the translation differences in shareholders' equity. Exchange differences arising on intercompany loans that are considered part of the net investment in a foreign entity are recorded in equity.

#### Accounting and Valuation Principles (2.4.)

#### Cash and Cash Equivalents

Cash and cash equivalents are readily convertible into a known amount of cash with original maturities of three months or less. Cash and cash equivalents comprise cash at banks and on hand, deposits held at call with banks and other short-term highly liquid investments.

#### Accounts Receivable

Accounts receivable are carried at invoiced amount less allowances. The allowance for bad debts is based on the aging of accounts receivable and recognized credit risks. Apart from specific allowances for known credit risks, the Group also makes a general provision based on statistical calculations on the historical loss experience.

#### Inventories

Inventories are valued at the lower of cost or net realizable value. Cost is determined by the average purchase price (purchased goods) or production cost (manufactured goods).

#### Property, plant and equipment

Land is stated at cost, whereas buildings, plant, machinery, vehicles and equipment are stated at cost less accumulated depreciation and any impairment in value. Depreciation is calculated on a straight-line basis over the expected useful life of the asset. The applicable useful lives of major classes of depreciable assets are as follows:

Buildings	30-40 years
Machinery and equipment	5–20 years
Computer systems	3- 6 years
Furniture	5-10 years

Leasehold improvements are depreciated over the shorter of useful life or lease term. Repair and maintenance costs, which do not increase the value or useful life of an asset, are charged directly as an expense.

### Research and Development

Research and development costs are recognized as an expense in the period in which they are incurred. Development costs are recognized as an asset only if specific criteria are met and the asset can be recovered from related future economic benefits, after deducting further development, production, selling and administrative costs directly incurred in marketing the product.

#### Leasing

Leases of assets under which significant risks and rewards of ownership are effectively retained by the lessor are classified as operating leases, and payments are recognised as an expense on a straight-line basis over the lease term unless another systematic basis is more representative of the time pattern of the Group's benefit.

#### Intangible Assets

#### Software

Generally, costs associated with developing computer software programs are recognized as an expense as incurred. However, costs are recognized as an intangible asset if they are clearly associated with an identifiable and unique computer program, which will be controlled by the Group and has a probable benefit exceeding the cost beyond one year. Associated costs include staff costs of the development team and an appropriate portion of relevant overheads.

Expenditure, which enhances and extends the benefits of computer software programs beyond their original specifications, is recognized as a capital improvement and added to the original cost of the software. Computer software development costs recognized as assets are amortized using the straight-line method over their useful lives, not exceeding a period of ten years. They are at least reviewed for impairment at every balance sheet date.

# Goodwill

Goodwill is the acquisition cost in excess of the fair value of the aquired company at the time of acquisition. The goodwill arising from the acquisition of a company is recognized under immaterial assets. Goodwill is subject to an annual impairment test and carried at original acquisition cost less accumulated amortization.

#### Financial assets

#### Loans and receivables

Loans and receivables are non-derivative financial assets with fixed or determinable payments that are not quoted in an active market. They arise when the Group provides money, goods or services directly to a debtor with no intention of trading the receivable. They are included in current assets, except for maturities more than twelve months after the balance sheet date. These are classified as non-current assets.

#### Other investments

Other investments consist of non-derivative financial assets that are not a subsidiary nor an investment in associate or a joint venture. They are measured at their fair value and included in non-current assets unless management intends to dispose them of within twelve months of the balance sheet date. Gains or losses on are included in net income or loss for the period in which they arise.

#### Accounting for Derivative Financial Instrument and Hedging Activities

All derivative financial instruments are recognized in the balance sheet at cost and are remeasured at their fair value. Changes in the fair value of derivatives that are designated to hedges of net investment in foreign entities are recognized in the translation differences in shareholders' equity. Certain derivative transactions, while providing effective economic hedges under the Group's risk management policies, do not qualify for hedge accounting under the specific rules in IAS 39. Any changes that do not qualify for hedge accounting under IAS 39 are recognized immediately in the income statement.

#### **Financial Debt**

### Short-term borrowings

Borrowings are recognized initially at the proceeds received, net of transactions cost incurred. At the balance sheet date the short-term borrowings are recognized at their fair value.

#### Long-term borrowings

Borrowings are recognized initially at the proceeds received, net of transactions costs incurred. In subsequent periods, borrowings are stated at amortized cost using the effective yield method; any difference between proceeds and the redemption value is recognized in the income statement over the period of the borrowings. At the balance sheet date the long-term borrowings are recognized at their fair value.

Borrowing cost are recognized in the period in which they incurred.

#### **Employee Benefits**

#### Pension obligations

The Group operates a number of defined contribution plans for most employees in accordance with the legal requirements in the individual countries. Their assets are generally held in separate trustee-administered funds or state-managed retirement benefit schemes. The pension plans are generally funded by payments from employees and by the relevant Group companies. In addition the Group operates pension plans, which have the characteristics of defined benefit plans. The assets are also held in separate trustee-administered funds. The pension obligation is determined using the project unit credit method, with actuarial valuations being carried out every two to three years. Under this method, the projected benefit obligation is calculated on the basis of the completed and expected future service years of employees, the future salary development and changes in retirement benefits. All actuarial gains and losses are spread forward over the average remaining service lives of employees. The Group's contributions to the defined contribution pension plans are charged to the income statement in the year to which they relate.

Other long-term benefits comprise mainly length of service compensation benefits which certain subsidiary companies are required to provide in accordance with legal requirements in the respective countries. These benefits are accrued and calculated using the project unit credit method. The related liabilities are included under provisions.

#### Provisions

Provisions are recognized when the Group has a present legal or constructive obligation as a result of past events, it is probable that an outflow of resources will be required to settle the obligation and a reliable estimate of the amount of the obligation can be made.

#### Taxes

All taxes are accrued irrespective of when such taxes are due.

Deferred income tax is provided, using the liability method, for all temporary differences arising between the tax bases of assets and liabilities and their carrying values for financial reporting purposes.

Potential savings related to tax loss carry-forwards are generally recognized if the recovery is probable. Deferred taxes are calculated using the expected applicable local tax rates.

Taxes payable on distribution of the undistributed profits of subsidiaries and associates are accrued only if those profits are to be distributed the following year.

#### Share Capital

Treasury shares are deducted from equity at cost price. Any gains and losses from transactions with treasury shares are included in retained earnings.

#### Financial Risk Management

The Group's activities expose it to a variety of financial risks, including the effects of changes in foreign currency exchange rates, interest rates and raw material prices. The Group's overall risk management program focuses on the unpredictability of financial markets and seeks to minimize potential adverse effects on the financial performance of the Group.

Group management provides principles of overall risk management, as well as policies covering specific areas, such as foreign exchange and interest rate risk, raw material price risk, use of derivative financial instruments and investing excess liquidity.

#### Foreign Exchange Risk

The Group operates internationally and is exposed to foreign exchange risk arising from various currency exposures. Subsidiaries are encouraged, but not required, to use forward contracts to hedge their exposure to foreign currency risk. The net investment in foreign entities is exposed to currency exchange risk. The currency exposure is hedged through borrowings denominated in the relevant foreign currency and forward exchange contracts. These forward exchange contracts have terms up to twelve months.

#### Interest Rate Risk

To minimize the interest expenses the Group borrows substantially at variable interest rates. In certain market situations the Group uses derivative financial instruments to hedge against interest rate fluctuations or to effectively convert borrowings from floating rates to fixed rates. The Group has no significant interest-bearing assets.

#### Credit Risk

The Group's cash equivalents and short-term deposits are placed with high credit quality financial institutions. Trade receivables are recognized net of the allowance for doubtful receivables. Credit risk with respect to trade receivables is limited because of the large number of customers comprising the Group's customer base. The Group has no significant concentration of credit risk.

### Segment Reporting

A geographical segment is engaged in providing products or services within a particular economic environment that are subject to risk and returns that are different from those of segments operating in other economic environments.

#### **Related Parties**

A party is related to an entity if the party directly or indirectly controls, is controlled by, or is under common control with the entity, has an interest in the entity that gives it significant influence over the entity, has joint control over the entity or is an associate or a joint venture of the entity. In addition, members of the key management personnel of the entity are also considered related parties. All transactions with related parties are on an arm's-length basis.

#### Net Debt

Net debt comprises of the total of short-term and long-term debts less cash and cash equivalents.

#### **Revenue Recognition**

Revenue is measured at the fair value of the consideration received or receivable and represents amounts receivable for goods and services provided in the normal course of business, net of discounts and sales related taxes. Sales of goods are recognised when goods are delivered and title has passed.

Interest income is accrued on a time basis that reflects the effective yield on the asset.

#### Sales Deductions

These consist of expenditures which relate directly to sales revenue, such as cash discounts, year-end rebates, third-party sales commissions, outward freight costs and bad debts.

# Changes in the Scope of Consolidation (3)

As of January 1, 2005, the investment in Sigma AG, Stans, and as per May 1, 2005, the investment in Bossard Germany GmbH, Duisburg, was sold. As of these dates the companies were excluded from the consolidation. As of September 1, 2005 80% of Sal-Pol Sp.Z o.o., Radom, Poland, was acquired and as per December 1, 2005, Trimec Italia srl. was founded. As of these dates the companies were included in the consolidation. For more information refer to Note 36.

On January 1, 2004, 50% of Hi-Tec Fasteners ApS (Denmark) was acquired. The investment is consolidated, adjusted for minority interest, as the group exercises control over the company's activities. On November 1, 2004, the Bossard Group increased its investment in Bossard (Korea) Ltd. from 40% to 55%.

#### Cash and Cash Equivalents (4)

		INTEREST		
IN CHF 1,000	2005	RATES %	2004	
Cash at banks and in hand	8,005	0.0-4.6	5,760	
Short-term bank deposits	2,014	1.4-6.0	1,006	
Total	10,019		6,766	

For details of the movements in cash and cash equivalents refer to the consolidated statement of cash flow (page 5).

#### Accounts Receivable, Trade (5)

IN CHF 1,000	2005	2004	
Accounts receivable, trade	80,027	71,866	
Notes receivable	4,486	4,801	
Allowance for bad debts	-3,374	-4,691	
Total	81,139	71,976	

The book value of the receivables is based on fair value.

#### Other Receivables and Prepaid Expenses (6)

IN CHF 1,000	2005	2004	
Other receivables	2,303	2,337	
Prepaid expenses	5,758	4,900	
Total	8,061	7,237	

# Inventories (7)

Total	154,488	141,482	
Compulsory inventories (pledged)	5,647	6,135	
Work in progress	-	545	
Purchased goods	148,841	134,802	
IN CHF 1,000	2005	2004	

# Property, Plant & Equipment (8)

IN CHF 1,000	LAND AND BUILDINGS	MACHINERY AND EQUIPMENT	TOTAL	
Cost				
Balance at Jan. 1, 2005	79,113	82,276	161,389	
Exchange differences	2,375	3,654	6,029	
Additions	7,311	11,789	19,100	
Additions consolidation scope	_	136	136	
Disposals	-578	-6,778	-7,356	
Disposals consolidation scope	-3,965	-1,776	-5,741	
Balance at Dec. 31, 2005	84,256	89,301	173,557	
Accumulated depreciation Balance at Jan. 1, 2005	31,072	65,181	96,253	
Exchange differences	570	2,516	3,086	
Depreciation	2,114	6,173	8,287	
Additions consolidation scope	_	63	63	
Disposals	-465	-6,372	-6,837	
Disposals consolidation scope	-1,562	-1,230	-2,792	
Balance at Dec. 31, 2005	31,729	66,331	98,060	
Net book amount	52,527	22,970	75,497	
2004	48,041	17,095	65,136	

The insurance value of property, plant and equipment is CHF 159.3 million (2004: CHF 157.9 million).

### Intangible Assets (9)

IN CHF 1,000	GOODWILL	SOFTWARE	TOTAL	
Cost				
Balance at Jan. 1, 2005	37,829	35,391	73,220	
Exchange differences	4,313	694	5,007	
Additions	_	1,285	1,285	
Additions consolidation scope	2,183	1	2,184	
Disposals	_	-716	-716	
Disposals consolidation scope	_	-507	-507	
Balance at Dec. 31, 2005	44,325	36,148	80,473	

#### Accumulated amortization and impairment

About and anothization and impairment				
Balance at Jan. 1, 2005	_	24,429	24,429	
Exchange differences	_	388	388	
Amortization	_	2,370	2,370	
Additions consolidation scope	_	1	1	
Disposals	_	-693	-693	
Disposals consolidation scope	_	-364	-364	
Balance at Dec. 31, 2005	_	26,131	26,131	
Net book amount	44,325	10,017	54,342	
2004	37,829	10,962	48,791	

Bossard does not have intangible assets that are individually important for the financial position.

No internally generated intangible assets have been capitalized during financial years 2005 and 2004. Goodwill has an indefinite life. Other intangible assets and software have finite lives.

In accordance with the requirements of IFRS 3, the Group has eliminated the accumulated amortisation of goodwill at December 31, 2004 with a corresponding decrease in cost of goodwill. There was no negative goodwill with a corresponding adjustment of the opening balance of retained earnings.

The cash flow projections are based on a five-year period. Key assumptions used for the value in use calculation for major goodwill items are:

CASH GENERATING UNIT	CARRYING AMOUNT OF GOODWILL IN CHF 1,000	CURRENCY	BASIS FOR RECOVERABLE AMOUNT	DISCOUNT RATE	PROJECTION
America	22,655	USD	Value in use	7.5%	5 years
Europe	21,670	Multiple	Value in use	7.5%	5 years
Total	44,325				

Based on the impairment tests, there was no need for the recognition of any impairment in financial year 2005.

#### Financial Assets (10)

		INTEREST			
IN CHF 1,000	2005	RATES %	2004		
Other loans and deposits	3,013	0.0-8.0	2,967		
Other investments					
Bossard & Staerkle AG, Zug, 10%	360		360		
Others	88		88		
Total	3,461		3,415		

#### Other Liabilities and Accrued Expenses (11)

Other payables and accrued expenses include liabilities for success participation, accruals for compensated absences, social security, sales taxes as well as short-term provisions (see note 14).

#### Short-term Debt (12)

	INTEREST		
2005	RATES %	2004	
10,532	1.4-9.5	8,739	
38,571	1.5-8.7	18,947	
21,502	3.3	20,373	
5,500	0.7-0.9	5,500	
1,054	3.2-4.8	2,656	
-		236	
77,159		56,451	
	10,532 38,571 21,502 5,500 1,054	2005         RATES %           10,532         1.4-9.5           38,571         1.5-8.7           21,502         3.3           5,500         0.7-0.9           1,054         3.2-4.8	2005         RATES %         2004           10,532         1.4-9.5         8,739           38,571         1.5-8.7         18,947           21,502         3.3         20,373           5,500         0.7-0.9         5,500           1,054         3.2-4.8         2,656           -         236

The personnel savings accounts include employee savings which, under IAS 1 (restated), are newly reported as short-term debt. From an economic perspective, these amounts are still long term in nature.

# Long-term Debt (13)

Long-term Debt (10)		INTEREST		
IN CHF 1,000	2005	RATES %	2004	
Bank loans	55,935	1.8-4.6	54,283	
Other long-term debt	151		186	
Total	56,086		54,469	

CHF 35 million (2004: CHF 45 million) of the bank loans are borrowing facilities at fixed interest rates. All other borrowings are at floating rates. The weighted average effective interest rate on all borrowings was 3.7 % (2004: 3.6 %)

		DUE FOR REPAYMENT			
IN CHF 1,000	1–2 YEARS	3–5 YEARS	OVER 5 YEARS	TOTAL	
Bank loans	55,935	_	_	55,935	
Other long-term debt	151	-	-	151	
Total	56,086	-	-	56,086	
2004	53,021	1,448	-	54,469	

#### Provisions (14)

IN CHF 1,000	PROVISION FOR RESTRUCTERING	PENSION AND OTHER TERMINATION BENEFITS	WARRANTY	TOTAL PROVISIONS	./. SHORT-TERM PROVISIONS	TOTAL LONG-TERM PROVISIONS
Balance at Jan. 1, 2005	198	1,482	1,052	2,732	-679	2,053
Additions	-	458	148	606	-10	596
Used	_	-117	-47	-164	47	-117
Reversed	-198	-	-990	-1,188	520	-668
Exchange differences	-	25	2	27	-1	26
Balance at Dec. 31, 2005	-	1,848	165	2,013	-123	1,890

The provision for restructuring mainly includes the sot for merging operations. Pension and other termination benefits include liabilities for pension and similar commitments.

#### **Taxes (15)**

The provisions for deferred taxes builds up as follows:

IN CHF 1,000	2005	2004	
Deferred income taxes attributable to timing differences:			
Property, plant, equipment and intangible assets	883	818	
Inventory	2,462	2,122	
Other liabilities	1,674	1,729	
Total deferred taxes	5,019	4,669	

The effective tax rate on the Group's income before tax differs from the weighted average basic tax rate of the various countries in which the Group operates as follows:

IN %	2005	2004	
Average basic tax rate	21.3	22.1	
Expense not deductible	1.1	0.9	
Utilization of previously unrecognized tax losses	-4.2	-1.9	
Not recognized current tax losses	4.2	2.8	
Changes in deferred taxes	1.3	-2.8	
Other	-2.7	-0.4	
Effective tax rate on income before tax	21.0	20.7	

IN CHF 1,000	2005	2004	
Current taxes	5,184	5,690	
Deferred taxes	350	-941	
Total	5,534	4,749	

Available unrecognized tax loss carry-forwards amounted to CHF 8.0 million at the end of 2005 (2004: CHF 8.0 million). The unrecognized tax loss expires as follows:

UNRECOGNIZED TAX LOSS CARRY-FORWARDS	1 YEAR	2 YEARS	3–5 YEARS	OVER 5 YEARS	TOTAL IN CHF 1,000
2005	45	-	716	7,217	7,978
2004	21	-	1,157	6,777	7,955

As it is not sufficiently certain that tax savings can definitely be made, the anticipated tax credits have been value adjusted as in the prior year.

#### Share Capital (16)

	PAR VALUE	NUMBER OF	TOTAL	
DETAILS OF SHARE CAPITAL	IN CHF	SHARES	IN CHF 1,000	
Registered shares	2	2,700,000	5,400	
Bearer shares	10	2,660,000	26,600	
Total			32,000	

208,239 bearer shares of CHF 10 par value are held by Bossard Holding AG and have neither voting rights nor dividend entitlement.

185,000 of these shares have been held by the company since the capital increase.

In connection with the option scheme, the company has acquired own shares through purchases on the Swiss Exchange. These shares are being held as treasury shares to cover the underlying liability from the employee option scheme (see note 17). The consolidated retained earnings and reserves include non-distributable legal reserves of CHF 24.0 million (2004: CHF 24.0 million).

#### Dividend

For the fiscal year 2005, the board of directors of Bossard Holding AG will propose a dividend of CHF 2.30 (2004: CHF 1.80) per bearer share and CHF 0.46 (2004: CHF 0.36) per registered share to the shareholders at the forthcoming annual general meeting. The dividend of CHF 2.30 is made up of an ordinary dividend of CHF 1.90 and a jubilee dividend of CHF 0.40. The dividend paid in 2005 amounted to CHF 1.80 (2004: CHF 0.80) per bearer share.

### **Employee Options (17)**

According to the employee option scheme, share options are granted to managers of the Group and the board of directors for parts of their bonus entitlement and board compensation. The options are granted at market prices on the date of issue and the related expenses are accounted for as personnel cost. The options can be exercised within four years at a predetermined strike price.

In 2005 no share options were issued. The 2004 share options were issued at CHF 13.28 and a strike price of CHF 52.00 per share. The Bossard shares traded at CHF 53.00 on the issue date of the options. The liability resulting from this option scheme is hedged through purchases of own shares from the Swiss Exchange.

OUTSTANDING SHARE OPTIONS	NUMBER	AMOUNT IN CHF 1,000	MARKET VALUE *) IN CHF 1,000	
Balance at Jan. 1, 2005	28,501	336	698	
Issue of share options	-	-	-	
Repurchased/exercised	-25,795	-306	-491	
Expired/converted	-	-	-	
Change option obligation	-	-	-122	
Balance at Dec. 31, 2005	2,706	30	85	

\*) The market value is determined and based on the binominal model (Cox, Ross, Rubinstein)

TREASURY SHARES FOR OPTION SCHEME	NUMBER
Balance at Jan. 1, 2005	66,239
Purchased	_
Sold	-43,000
Balance at Dec. 31, 2005	23,239

For additional information see Corporate Governance, section: compensation, shareholdings and loans.

#### Leasing (18)

At December 31, 2005 future minimum lease payments amounted to:

OPERATING LEASE COMMITMENT	DUE WITHIN 1 YEAR	DUE WITHIN 2 YEARS	DUE WITHIN 3 YEARS	DUE WITHIN 4 YEARS	DUE AFTER 4 YEARS	TOTAL IN CHF 1,000
2005	1,554	1,035	504	277	128	3,498
2004	1,828	1,068	545	190	43	3,674

At December 31, 2005 future rental liabilitites for office and warehouse premises amounted to:

LONG-TERM RENTAL LIABILITIES	DUE WITHIN 1 YEAR	DUE WITHIN 2 YEARS	DUE WITHIN 3 YEARS	DUE WITHIN 4 YEARS	DUE AFTER 4 YEARS	TOTAL IN CHF 1,000
2005	5,238	3,160	2,291	1,885	66	12,640
2004	4,220	2,951	2,158	2,121	1,806	13,256

#### **Contingent Liabilities (19)**

Contingent liabilities in the amount of CHF 1.2 million (2004: CHF 2.3 million) result mainly from advance payment guarantees and discounted drafts given to third parties in the course of normal business operations.

#### Assets Pledged or Otherwise Restricted (20)

IN CHF 1,000	2005	2004	
Accounts receivable, drafts	12,808	11,090	
Inventories	6,515	6,984	
Goodwill	3,411	3,411	
Land and buildings	4,967	10,203	
Total	27,701	31,688	

The pledged or restricted assets are used as collateral for the outstanding bank loans and advance payment guarantees. The total credit lines account for CHF 32.3 million (2004: CHF 30.8 million). The current borrowings amount to CHF 26.4 million (2004: CHF 27.6 million).

#### Personnel Expenses (21)

Total	100,438	100,370	
Other personnel expenses	3,472	4,214	
Pension cost	3,526	3,289	
Social cost	12,674	11,731	
Salaries	80,766	81,136	
IN CHF 1,000	2005	2004	

In 2005 no share options were granted to the management as part of the profit sharing program. In 2004 salaries included CHF 0.4 million in the form of share options.

#### Pension Obligations (22)

The Group has established a number of pension schemes around the world covering most employees. The assets of the funded plans are held independent of the Group's assets in separate trustee-administered funds or state-managed pension schemes. Those pension schemes which qualify as defined benefit plans under revised IAS 19 are subject to actuarial valuations every two to three years. The latest actuarial valuations were carried out as on January 1, 2005. Status of the defined benefit plans (all amounts according to an actuarial valuation):

IN CHF 1,000	31.12.2005	31.12.2004	
Present value of funded obligation	88,296	86,663	
Fair value of plan assets	86,687	83,444	
Actuarial credit balance	-1,609	-3,219	
Less accum. unrecognized net loss	3,226	4,774	
Asset	1,617	1,555	

The amounts recognized in the income statement are as follows:

IN CHF 1,000	2005	2004	
Current service cost	1,467	1,455	
Interest cost	3,390	3,329	
Expected return on plan assets	-3,727	-3,592	
Actuarial losses recognized in year	253	-	
Net periodic pension cost	1,383	1,192	
Adjustment prepaid	62	82	
Total included in personnel expenses	1,445	1,274	

#### The movement of the asset was as follows:

IN CHF 1,000	2005	2004	
Asset at Jan. 1	1,555	1,473	
Contributions	1,445	1,274	
Net periodic pension cost	-1,383	-1,192	
Asset at Dec. 31	1,617	1,555	

The asset has been fully provided for because of the legal restrictions associated with any use for future reductions of contributions.

The principal actuarial assumptions used for accounting purposes were:

IN %	31.12.2005	31.12.2004	
Discount rate	4.00	4.00	
Expected return on plan assets	4.50	4.50	
Future salary increases	1.75	1.75	
Future pension increases	0.25	0.25	

In addition, CHF 2.1 million (2004: CHF 1.8 million) in contributions to defined contribution pension plans were recognized in the income statement.

### Other Operating Expenses (23)

IN CHF 1,000	2005	2004	
Expenses for office and warehouse space	9,304	8,656	
Insurance and charges	2,829	2,326	
Other operating expenses	5,754	8,600	
Total	17,887	19,582	

# Depreciation and Amortization (24)

IN CHF 1,000	2005	2004	
Buildings	2,114	2,147	
Machinery and equipment	6,173	5,170	
Computer software	2,370	2,801	
Goodwill	_	3,230	
Other	-	8	
Total	10,657	13,356	

### Financial Expenses Net (25)

IN CHF 1,000	2005	2004	
Interest expense	5,482	5,125	
Interest income	-295	-615	
Income from non consolidated investment	-268	-249	
Exchange gain	-173	-62	
Total	4,746	4,199	

### Earnings per Share (26)

	2005	2004	
Net income in CHF 1,000	19,642	17,588	
Average number of shares entitled to dividend *)	2,990,530	2,934,003	
Basic earnings per bearer share in CHF	6.57	5.99	
Basic earnings per registered share in CHF	1.31	1.20	

\*) The number of registered shares have been considered with the corresponding nominal value of the bearer shares.

Basic earnings per share are calculated by dividing the net income attributable to "Shareholders' Bossard Holding AG" by the weighted average number of shares entitled to dividend during the year.

#### Financial Instruments (27)

Cash flow and net investments in foreign subsidiaries are hedged with forward contracts. The following table summarizes the trading volume by major currency:

IN CHF MILLION	2005	2004	
USD	2,362	176	
EUR	295	286	
Other	62	77	
Total	2,719	539	

Open forward contracts at December 31, 2005 were as follows:

IN CHF MILLION	CONTRACT VALUE	MARKET VALUE	
USD	–113.8	-113.9	
EUR	0.8	0.8	
DKK	4.5	4.5	
SEK	0.9	0.9	
Total	-107.6	-107.7	
2004	-10.8	-10.6	

The contract value shows the volume of open forward exchange contracts at the contracted exchange rate. The market value of the open contracts is based on the exchange rate at December 31, 2005.

Thereof the following open forward exchange contracts were designated to hedge the net investment in foreign subsidiaries at year end:

IN CHF MILLION	CONTRACT VALUE	MARKET VALUE	
2005	-109.3	-109.4	
2004	_	_	

### Cash Flows from Operating Activities (28)

IN CHF 1,000	NOTES	2005	2004	
Net income		20,851	18,222	
Taxes	15	5,534	4,749	
Financial expenses net	25	4,746	4,199	
Depreciation and amortization	24	10,657	13,356	
Other non cash (income)/expenses		-3,148	1,890	
Cash flow from operating activities before changes in working capital		38,640	42,416	

Increase receivables		-10,839	-3,372	
Increase inventories		-16,369	-12,357	
Increase payables		12	6,509	
Cash flow from changes in working capital		-27,196	-9,220	
Cash flow from operations	28	11,444	33,196	

### Segment Information (29)

The Group is engaged in the distribution of fasteners and is managed through the three principal geographical areas Europe, Amrica and Asia.

		ROPE		ERICA		ASIA		IATIONS		LIDATED
	2005	2004	2005	2004	2005	2004	2005	2004	2005	2004
External sales	258.1	267.9	200.4	187.3	56.4	42.1			514.9	497.3
Inter-segment sales	4.0	3.9	0.1	0.1	0.5	0.8	-4.6	-4.8	_	
Total revenue	262.1	271.8	200.5	187.4	56.9	42.9	-4.6	-4.8	514.9	497.3
Segment EBITDA	33.0	37.0	4.8	1.9	4.0	1.6			41.8	40.5
Segment EBIT	25.8	28.0	2.8	-1.3	2.5	0.5			31.1	27.2
Finance costs									-4.7	-4.2
Taxes									-5.5	-4.8
Net income for the period									20.9	18.2
Other information										
Segment assets	189.4	190.9	154.0	120.8	40.1	29.7			383.5	341.4
Unallocated corporate assets									3.5	3.4
Consolidated total assets									387.0	344.8
Segment liabilities	137.0	130.5	44.6	41.5	31.1	20.8			212.7	192.8
Unallocated corporate liabilities									5.0	4.7
Consolidated total liabilities									217.7	197.5
Capital expenditures										
- Property, plant, equipment, software, goodw	/ill 8.7	7.3	11.5	7.1	2.4	2.4			22.6	16.8
Depreciation and amortization										
– Property, plant, equipment, software, goodw	/ill 7.2	9.1	2.0	3.2	1.5	1.1			10.7	13.4
Employees										
Headcount at Dec. 31	710	699	397	416	517	375			1,624	1,490
Annual average number of employees	664	676	471	442	472	323			1,607	1,441

These regions comprise the following countries in which the Group operates with own subsidiaries:

Europe: Austria, Czech Republic, Denmark, France, Italy, Poland, Slovakia, Spain, Sweden, Switzerland
 America: Mexico, USA
 Asia: China, India, Malaysia, Singapore, South Korea, Taiwan

#### Research and Development (30)

The total amount incurred for research and development not qualifying for capitalization amounted to CHF 0.2 million (2004: CHF 0.5 million).

#### Acquisition and Disposal of Subsidiaries (31)

During financial year 2005, the Group undertook the following acquisitions and disposals:

NAME	PLACE	DATE		STRUCTURE	PURPOSE
Sigma AG	Stans, Switzerland	Jan. 1, 2005	Disposal	Share deal	Assembly technology
Bossard Germany GmbH	Duisburg, Germany	May 1, 2005	Disposal	Share deal	Trading fasteners
Sal-Pol Sp.Z o.o.	Radom, Poland	Sept. 1, 2005	Acquisition	Share deal	Trading fasteners
Trimec Italia srl.	Milano, Italia	Dec. 1, 2005		Foundation	Trading mechanical components

During financial year 2004, the Group undertook the following acquisition:

NAME	PLACE	DATE		STRUCTURE	PURPOSE
Hi-Tec Fasteners ApS	Haslev, Denmark	Jan. 1, 2004	Acquisition	Share deal	Trading fasteners

In all cases, the acquired business is within the core competency of Bossard, the trading of fasteners and fastening elements. All acquisitions have been recognized using the purchase method of accounting.

In the period of affiliation to the Group, the newly acquired companies contributed sales and net income of CHF 0.9 million and CHF 0.1 million respectively. For the full financial year 2005, sales and net income of the acquired companies amounted to CHF 2.7 million and CHF 0.2 million respectively.

In 2005 the divested companies contributed sales and net income of CHF 1.9 million and CHF 0.1 million, respecitvely to the Group.

The assets and liabilities arising from the above mentioned disposals/acquisitions are individually immaterial and in aggregate as follows:

	PURCH	ASE OF INVESTMENTS	SALES OF INVESTMENTS		
IN CHF 1,000	2005	2004	2005	2004	
Current assets	910	1,433	7,302	-	
Long-term assets	73	607	3,092	_	
Current liabilities	-408	-462	-4,516	_	
Minority interest	-115	-789	-	_	
Exchange differences	5	_	14	_	
Net assets	465	789	5,892	_	
Goodwill	2,183	490	_	_	
Gain on sales	_	_	2,102	_	
Purchase/Sales price	2,648	1,279	7,994	_	
(Purchase)/Sales price	-2,648	-1,279	7,994	-	
Purchase/(Sale) of cash equivalents	241	_	-333	_	
Net cash (out)/in flow from purchase/sale	-2,407	-1,279	7,661	_	

### Events Occuring after Balance Sheet Date (32)

There were no events between December 31, 2005 and the date of approval of the consolidated financial statements by the board of directors which affect these statements negatively.

#### Future Capital Expenditure (33)

Capital expenditure for 2006 is estimated at approximately CHF 14 million (2005: CHF 20.4 million).

#### **Related Party Transactions (34)**

Kolin Holding AG, Zug, and Bossard Unternehmensstiftung, Zug, form a group of shareholders as defined in art. 20 of SESTA (Swiss Federal Act on Stock Exchanges and Securities Trading). They hold 54.48% (2004: 54.75%) of total voting rights or 25.40% (2004: 26.28%) of the capital entitled to dividend. Kolin Holding AG is wholly owned by the Bossard families.

The following related party transactions were engaged in:

#### COMPENSATION TO THE BOARD OF DIRECTORS AND THE EXECUTIVE COMMITTEE MEMBERS

IN CHF MILLION		2005	2004	
Salaries and other benefits		4.3	4.3	
IN CHF MILLION	2005	IN %	2004	IN %
Loan to Kolin Holding AG	0.9	2.0	1.5	1.6
Loan to one member of the executive committee	0.3	_	0.3	_
Deposits in the personnel savings accounts	3.0	3.3	3.8	3.3

All expenses within the scope of the employee option plan, in which members of the executive committe and the board of directors also participate, are included in personnel expenses.

#### Exchange Rates (35)

	2005 YEAR-END EXCHANGE RATE	2005 AVERAGE EXCHANGE RATE	2004 YEAR-END EXCHANGE RATE	2004 AVERAGE EXCHANGE RATE
1 EUR	1.55	1.55	1.54	1.54
1 USD	1.32	1.25	1.13	1.24
100 DKK	20.83	20.77	20.76	20.73
100 SEK	16.55	16.67	17.09	16.90
100 CZK	5.36	5.21	5.13	4.85
100 SKK	4.10	4.02	4.04	3.85
100 PLN	40.30	38.55	37.93	34.19
100 SGD	79.23	74.86	69.42	73.47
100 TWD	4.02	3.87	3.59	3.72
100 RMB	16.33	15.26	14.66	15.02
100 MYR	34.88	32.99	29.75	32.70
100 THB	3.21	3.10	2.92	3.25
100 INR	2.93	2.83	2.60	2.74
100 KRW	0.13	0.12	0.11	0.11

# List of Significant Consolidated Companies (36)

	Companies and branches	Headquarters	Local	Capital in thousands	Share- holding	Fastening Technology	Finance/other
Holding and finance companies							
Switzerland	Bossard Holding AG	Zug	CHF	32,000	100		
	Bossard International AG	Zug	CHF	10,000	100		
Jersey	Bossard Finance Ltd	St. Helier	CHF	97	100		
Area Europe (south and east)							
Switzerland	Bossard AG	Zug	CHF	12,000	100		
	Trimec AG	Zug	CHF	50	100		
	Bossard + Staerkle AG	Zug	CHF	3,600	10		
Italy	Bossard Italia srl.	Milano	EUR	400	100		
	Trimec Italia srl. 3)	Milano	EUR	100	100		
Austria	Bossard Austria Ges.m.b.H.	Wien	EUR	1,017	100		
Czech Republic	Bossard CZ s.r.o.	Brno	CZK	1,000	100		
Slovakia	Bossard SK, spol. s r.o.	Bratislava	SKK	200	100		
Area Europe (north and west)							
Denmark	Bossard Denmark A/S	Skovlunde	DKK	5,000	100		
	Hi-Tec Fasteners ApS 1)	Haslev	DKK	1,000	50		
Sweden	Bossard Sweden AB	Malmö	SEK	400	100		
France	Bossard France SAS	Souffelweyersheim	EUR	3,050	100		
Poland	Sal-Pol Sp.Z o.o. 2)	Radom	PLN	1,300	80		
Spain	Bossard Spain SA	Barcelona	EUR	745	100		
Area America	·						
USA	Bossard U.S. Holdings, Inc.	Hampton, NH	USD	40,000	100		
	Bossard Metrics, Inc.	Portsmouth, NH	USD	250	100		
	Material Management Group, Inc.	Appleton, WI	USD	2,000	100		
	Bossard Michigan & Merrick, Inc.	Maspeth, NY	USD	5	100		
	Bossard IIP, Inc.	Cedar Falls, IA	USD	4	100		
	Bossard Milwaukee, Inc.	Milwaukee, WI	USD	83	100		
Mexico	Bossard IIP de Monterrey, S.A. de C.V.		USD	755	100		
Area Asia	,,						
Singapore	Bossard Pte. Ltd	Singapore	SGD	23,700	100		
India	LPS Bossard Pvt. Ltd	Haryana	INR	48,000	51		
China	Bossard Industrial Fasteners Internation			10,000			
o.m.d	Trading (Shanghai) Co. Ltd	Shanghai	RMB	26,487	100		
Malaysia	Bossard (M) Sdn. Bhd.	Penang	MYR	300	100		
Taiwan	Bossard Ltd. Taiwan Branch	Taichung	TWD		100		
Japan	Bossard K.K.	Tokyo	JPY	60,000	1.7		
Japail	Bossard K.K. Bossard (Korea) Ltd	Anseong-City	JEI	00,000	1./		

Fully consolidated Different Minority investment

<sup>1)</sup> Fully consolidated as the Group is exercising control over the company's activities.

<sup>2)</sup> New acquisition

<sup>2)</sup> Foundation

Status: December 31, 2005

# Report of the Group Auditors

	PricewaterhouseCoopers A Birchstrasse 160 8050 Zurich Phone +41 58 792 44 00 Fax +41 58 792 44 10
Report of the group auditors	
to the general meeting of Bossard Holding AG	
Zug	
As auditors of the group, we have audited the consolidat come statement, statement of cash flows, statement of 25) of Bossard Holding AG for the year ended December	changes in equity and notes / pages 2 to
These consolidated financial statements are the responsibility is to express an opinion on these consolidate We confirm that we meet the legal requirements concerp pendence.	d financial statements based on our audit.
Our audit was conducted in accordance with Swiss Aud Standards on Auditing, which require that an audit be pla assurance about whether the consolidated financial sta ment. We have examined on a test basis evidence supp consolidated financial statements. We have also assess cant estimates made and the overall consolidated financi our audit provides a reasonable basis for our opinion.	anned and performed to obtain reasonable atements are free from material misstate- porting the amounts and disclosures in the sed the accounting principles used, signifi-
In our opinion, the consolidated financial statements giv tion, the results of operations and the cash flows in acco porting Standards (IFRS) and comply with Swiss law.	
We recommend that the consolidated financial statement	ts submitted to you be approved.
PricewaterhouseCoopers AG	

# Balance Sheet

IN CHF	NOTES	31.12.2005	13.12.2004	
Assets				
Current assets				
Marketable securities – Treasury shares	3	1,042,746	2,972,177	
Accounts receivable from Group companies		972,465	2,965,455	
Accounts receivable others		71,575	64,834	
Total current assets		2,086,786	6,002,466	
Long-term assets				
Investments in Group and associated companies	2	118,379,215	118,379,215	
Own shares	3	1,850,000	1,850,000	
Total long-term assets		120,229,215	120,229,215	
Total assets		122,316,001	126,231,681	
Liabilities and shareholders' equity				
Current liabilities				
Accounts payable others		21,500	9,843	
Bank loans		25,000,000	5,000,000	
Accrued expenses		342,622	339,505	
Total current liabilities		25,364,122	5,349,348	
Long-term liabilities				
Bank loans		-	25,000,000	
Total long-term liabilities		-	25,000,000	
Shareholders' equity				
Share capital		32,000,000	32,000,000	
Legal reserve		· ·		
General reserve		16,000,000	16,000,000	
Reserve for own shares	3	2,892,746	4,822,177	
Other reserves		31,215,743	29,286,311	
Retained earnings		14,843,390	13,773,845	
Total shareholders' equity		96,951,879	95,882,333	
Total liabilities and shareholders' equity		122,316,001	126,231,681	

# **Income Statement**

# **Income Statement**

IN CHF	NOTES	2005	2004	
Income				
Dividend income, income from marketable securities	8,329	,440	11,046,614	
Interest income	99	,008	12,166	
Service fees from Group companies	336	,000	336,000	
Total income	8,764	,448	11,394,780	
Expenses				
General and administrative expenses	968	,881	593,895	
Financial expenses	1,330	,052	1,596,363	
Total expenses	2,298	,933	2,190,258	
Income before taxes	6,465	,515	9,204,522	
Taxes	10	,800	10,000	
Net income	6,454	,715	9,194,522	

# Changes in Retained Earnings

IN CHF	2005	2004	
Retained earnings at beginning of year	13,773,845	6,924,731	
Net income	6,454,715	9,194,522	
Appropriation of available profit determined by the annual general meeting			
Dividends for 2004 and 2003 respectively	-5,385,170	-2,345,408	
Retained earnings at end of year	14,843,390	13,773,845	

# The Board of Directors Proposes to the Annual General Meeting the Following Appropriation of Retained Earnings as at December 31, 2005

IN CHF	2005	
Available retained earnings before distribution	14,843,390	
Dividend of 19% on the share capital of		
max. CHF 30,150,000 eligible for dividends	-5,728,500	
Jubilee dividend of 4% on the share capital of		
max. CHF 30,150,000 eligible for dividends	-1,206,000	
To be carried forward	7,908,890	

# Notes to the Financial Statements

N CHF	2005	2004
1. Guarantees, contingent liabilities, assets pledged in favour of third parties	71,544,000	75,445,000
thereof used	38,247,619	25,372,412
The Bossard Group concentrates its main credit facilities in Bossard Holding AG.		
Bossard subsidiaries can draw on the credit lines, for which right Bossard Holding AG		
has undertaken guarantee obligations.		
2. Investments unaltered		
Bossard AG, Zug, wholly owned		
Bossard International AG, Zug, wholly owned		
Bossard Finance Ltd, St. Helier, wholly owned		
Bossard & Staerkle AG, Zug, 10% holding		
<ul> <li>Balance of own shares</li> <li>a) Treasury shares</li> <li>Balance at Jan. 1 – 66,239 shares (2004: 83,242 shares)</li> </ul>	2,972,177	3,735,093
Sales: 43,000 bearer shares of CHF 10 par value (2004: 17,003 shares)	-1,929,431	-762,916
Balance at Dec. 31 – 23,239 shares, rate 80.00 (2004: 66,239 shares, rate 70.00)	1,042,746	2,972,177
The treasury shares are held to hedge the liability resulting from the	1,042,740	2,372,177
Employee Share Option Scheme. (no voting rights and dividend entitlement)		
b) Own shares		
Balance of own shares	1,850,000	1,850,000
(no voting rights and dividend entitlement - never issued)		
c) Reserve for own shares		
Cost of treasury shares	1,042,746	2,972,177
Own shares – never issued	1,850,000	1,850,000
Reserve for own shares	2,892,746	4,822,177

# 4. Other information required by law

Kolin Holding AG, Zug, and Bossard Unternehmensstiftung, Zug, form a shareholder group

in accordance with article 20 BEHG. They hold 54.48% (2004: 54.75%) of the voting rights.

Kolin Holding AG, Zug, is wholly-owned by the Bossard families.

# Report of the Statutory Auditors

			PricewaterhouseCooper Birchstrasse 160 8050 Zurich Phone +41 58 792 44 00 Fax +41 58 792 44 10
Report of the statute to the general meet Bossard Holding AG	ing of		
Zug	~		
ance sheet, income ended December 3		ges 27 to 29) of Bossard	Holding AG for the year
express an opinion	tements are the responsibili on these financial statemen concerning professional qua	ts based on our audit. We	confirm that we meet the
be planned and per are free from mate amounts and disclo ciples used, signific	lucted in accordance with Su formed to obtain reasonable rial misstatement. We have osures in the financial staten cant estimates made and th provides a reasonable basis	e assurance about whethe examined on a test basis nents. We have also asse e overall financial statem	er the financial statements s evidence supporting the essed the accounting prin-
	accounting records and fina comply with Swiss law and th		
We recommend the	at the financial statements su	bmitted to you be approve	ed.
PricewaterhouseCo	oopers SA		
Bruno Häniger	Stefan Bosshard		
	006		

# **Corporate Governance**

Organization and Management of the Group

Bossard's organizational structure has been designed to meet the international standards in regard to corporate management. Its corporate bodies and management are based on the guidelines set out in the leading codes of best practice.

The Bossard Group's organizational structure clearly defines the duties, competencies and responsibilities of the board of directors and of the executive committee. To ensure separation of power, the functions of chairman of the board of directors and of chief executive officer are vested in two different persons.

# Organizational Principles, Election to Board of Directors and Terms of Office

The shareholders elect each member of the board. The general meeting of shareholders elects each member of the board of directors for a four-year term of office. The election procedure is based on the principle of total renewal. On first being elected to the board, a member's term of office is limited to the period up to the next total renewal. There are no other statutory limits to the term of office of board members.

The group of holders of bearer shares have the right to one seat on the board of directors and, in general, an employee representative should also sit on the board. The board of directors appoints a chairperson from among its elected members and determines the composition of its various committees. It also appoints the chief executive officer and the members of the executive committee.

The board of directors is the company's highest corporate body. It is responsible for the ultimate direction of the company, determines the strategic goals and oversees the executive committee. The majority of the members of the board should be independent members with no executive functions in the company.

# Organization and Composition of Board of Directors

On December 31, 2005 the board of directors had six members (see overview on page 32). Since December 2004 no member of the board of directors serves in an executive function. Over the past three years, none of the non-executive members of the board of directors held any line management functions in the company nor did they have any appreciable business connections with the Group. Moreover, there was no cross-involvement of the board with the board of directors of other listed companies. As a rule, ordinary half-day meetings of the board of directors are held seven to eight times a year. The board also holds a retreat once a year; this meeting, at which the Group's strategy is examined and developed, lasts for several days. The board is available at short notice should this be required. Apart from its scheduled meetings, the board is supplied with monthly information on the Group's financial development.

The chairman of the board meets the CEO and other members of the executive committee on a regular basis to discuss fundamental corporate issues such as corporate strategy and medium-term financial, operational and succession planning.

The board of directors appoints committees from among its members as required. Such committees serve to examine certain issues in depth and to make recommendations for action to be taken. The overall responsibility for duties delegated to the committees remains with the board of directors.

The board of directors appoints a nomination and remuneration committee (NRC) from among its members to prepare the necessary proposals for issues pertaining to membership and compensation at board and executive committee level. The NRC meets two to five times a year. The board of directors appoints an audit committee from among its independent non-executive members. This committee meets at least three times a year to monitor the work done by the group and statutory auditors. The audit committee itself does not undertake any audits, but supervises the work of the auditors. Its primary task is to review the organization and efficiency of internal control procedures and the financial reporting process.

FUNCTION FIRST APPOINTED CURRENT TERM OF OFFICE ENDS NAME Dr. Kurt Reichlin Chairman 2001 2008 Member of the Audit Committee Chairman of the NRC Rolf E. Thurnherr Deputy Chairman (Bearer shares Representative) 2003 2008 Member of the NRC Edwin Huber Member (Employee Representative) 1979 2008 Dr. Beat E. Lüthi Member 2002 2008 Dr. Thomas Schmuckli Member 2000 2008 Chairman of the Audit Committee Member of the NRC Helen Wetter-Bossard Member 2002 2008

The following were members of the board of directors at December 31, 2005:

**Dr. Kurt Reichlin** was appointed chairman of the board in 2001. He had been a member of the board of directors since 1978. Dr. Kurt Reichlin was a senior partner in the law firm Reichlin & Hess in Zug, Switzerland. Prior to that, from 1958, he served in the Swiss Society of Chemical Industries in the external economic relations sector and, from 1965 to 1975, was employed in a management capacity by Ciba-Geigy. Background: Studied law (LLB and LLD) at the university of Fribourg; practicing lawyer. He serves on the boards of SMEs and Swiss holdings of foreign enterprises (including BASF). He was born on August 14, 1932, and is a Swiss citizen.

Rolf E. Thurnherr, dipl. El. Ing. ETH, has been a member of the board since 1992, deputy chairman since 2003 and a member of the board of Agta Record AG in Fehraltorf, Switzerland. Since 2004 he has been a self-employed management consultant and from 1996 until his retirement in 2003 Rolf E. Thurnherr was a member of the management of Cerberus and, after this company was taken over by Siemens, he was a member of the divisional management of Siemens Building Technologies AG and head of the Fire & Security Products Division. Prior to this he served as CEO of the Eurodis Group in Regensdorf, Switzerland for five years and, between 1989 and 1991 as chairman of the executive committee of Digitron in Bienne, Switzerland. Background: He studied electrical engineering at the Swiss Federal Institute of Technology (ETH) in Zurich. During his professional career he acquired diplomas in business economics and management. Rolf E. Thurnherr was born on September 16, 1941 and is a Swiss citizen.

Edwin Huber has been a member of the board since 1979. As the elected employee representative, he represents employee interests on the board. Edwin Huber has worked for Bossard in various capacities for more than 40 years. Currently he manages the pension funds of Bossard AG. Background: Basic training in commerce and economics, with further on-the-job training both in Switzerland and abroad. He was born on January 2, 1941, and is a Swiss citizen.

**Dr. Beat E. Lüthi** was elected to the board at the general meeting of shareholders in 2002. Since March 1, 2003, he has been a Group Management Committee Member of the Mettler Toledo Group and heads its largest division, Laboratory Scales and Analytical Instruments. From 1998 to 2002 he was CEO and delegate of the board of the Feintool Group. From 1990 to 1998 he held a management position at Mettler Toledo. Background: Studied electrical engineering at the Swiss Federal Institute of

Technology (ETH) in Zurich; subsequently PhD at the ETH Center for Enterprise Sciences (then BWI); Senior Management Program at INSEAD, Paris, France. He is a member of the board of directors of Soudronic AG, Bergdietikon, Switzerland. Dr. Beat E. Lüthi was born on January 12, 1962, and is a Swiss citizen.

**Dr. Thomas Schmuckli** was elected to the board at the general meeting of shareholders in 2000. He served as secretary to the board between 1997 and 2000. As a member of the executive board he has been responsible since September 2005 for Legal Services Corporate Clients of Credit Suisse, Zurich. Between 2000 and 2005 he was head of process, product and project management at the cantonal bank in Zug, Switzerland. Prior to this, he was employed in various group companies of the Credit Suisse Group; first as a lawyer in Bank Leu and subsequently in the commercial sector of Credit Suisse. Background: Studied law (LLB and LLD) at the University of Fribourg; accredited lawyer; management studies at the university of Zurich. He was born on February 4, 1963, and is a Swiss citizen.

Helen Wetter-Bossard was elected to the board at the general meeting of shareholders in 2002 after she had served as secretary to the board for eighteen months. Since January 2005 she has been a member of the auditing committee of Zug Corporation. She is responsible for the management of the own family business. From 1996 to 1999 she worked as a clerk to the court. Background: Studied law (LLB) at the university of Zurich. Helen Wetter-Bossard was born on April 15, 1968, and is a Swiss citizen.

### Powers and Responsibilities

The powers and responsibilities vested in the board of directors and the executive committee are based on the principle that the board of directors is responsible for the core tasks of defining the strategic goals, of supervision and of control. These core tasks, as set out in article 19 of the articles of incorporation, are permanently vested in the board and cannot be delegated. Essentially, they cover the following points:

- defining corporate goals and policies
- defining the organizational structure
- establishing the accounting system and financial controls
- appointment and removal of the persons entrusted with the management and representation of the company
- the ultimate supervision of the persons entrusted with the management of the company
- preparation of the annual report, preparation of the general meeting of shareholders and the implementation of its resolutions

#### Information and Control Instruments vis-à-vis the Executive Committee

The board of directors ensures that the executive committee establishes an internal control system commensurate with the size, complexity and risk profile of the company. Within the scope of the annual audit, the external auditors examine the effectiveness and adequacy of the internal control system and report annually to the board of directors. There are no plans at present to set up an internal audit function.

The board of directors receives a report on the financial development of the company once a month. This information is based on the internal management information system and, apart from the current and budget data, contains regular forecasts on the basis of current developments and expectations.

#### Compliance

The board of directors is continually informed on all major matters that touch on the principles of compliance. Additionally, the auditors inform the board of directors on reports received on matters of a legal nature that require attention. An evaluation of such reports received in 2005 brought nothing new to light but, instead, confirmed what was already known.

The ultimate supervision and control of compliance is vested in the board of directors. The board has delegated the necessary activities to the chairman of the board, who also serves as Bossard's compliance officer.

#### Other Activities and Functions

Dr. Kurt Reichlin was a senior partner in the law firm Reichlin & Hess in Zug, Switzerland. The company advises Bossard on various legal matters. In 2005, the fees for such services rendered by the company was amounted to CHF 82,000 (2004: CHF 108,000).

#### **Cross-Involvement**

There is no cross-involvement through members of the board of directors.

#### **Executive Committee**

The executive committee is responsible for the company's operations. The executive committee is responsible for the development and implementation of corporate strategy. Together with the other members of the executive committee, the CEO is accountable to the board of directors for the Group's performance.

As at December 31, 2005, the following were members of the executive committee:

NAME	FUNCTION	IN COMPANY SINCE	IN FUNCTION SINCE
David Dean	CEO Group	1992	2005
Stephan Zehnder	CFO	1996	2005
Julius Brun	Chief of Staff	1990	1998
Peter Erlangsen	CEO North and West Europe	1994	1999
Peter Furrer	CEO South and East Europe	1963	1999
Scott W. Mac Meekin	CEO Asia	1995	1996
Peter Vogel	CEO America	1973	1998

David Dean, Group CEO, has held this function since January 15, 2005. Previously he served as chief financial officer, a function he took over in 1998. From 1992 to 1997 he was corporate controller of the Bossard Group. Between 1990 and 1992 he was corporate controller and member of the executive committee of an international logistics group. From 1980 to 1990 he worked for PricewaterhouseCoopers in various auditing and business consulting functions. He is a member of the regional economic advisory board of the Swiss National Bank. Background: Swiss certified accountant/controller, Swiss certified public accountant, PMD Harvard Business School and PeD IMD Lausanne. David Dean was born on April 5, 1959, and is a Swiss citizen.

Stephan Zehnder has served as chief financial officer since January 2005. From 1996 to 1997 he was a controller in Bossard's corporate finance. In 1998 he took over the function of corporate controller of Bossard Group, which he remained up to the end of 2004. Prior to joining Bossard, he was employed by various international enterprises in functions concerned with finance and controlling. Background: MBA Finance from the Graduate Business School in Zurich and the University of Wales. Stephan Zehnder was born on October 20, 1965 and is a Swiss citizen.

Julius Brun, chief of staff since 1998, is responsible for the group's service functions which include sales, purchase, IT, logistics, technical support and quality assurance. From 1992 to 1998 he was head of the fastening technology business segment. He served as corporate controller of the Bossard Group between 1990 and 1992. During the previous 5 years he was corporate controller and member of the executive committee of an international logistics group. Background: Swiss certified accountant/controller; PED IMD, Lausanne, Switzerland. He was born on February 9, 1948, and is a Swiss citizen. Peter Erlangsen has been CEO for the Europe area comprising northern Europe (Scandinavia) and western Europe (France, Spain, Portugal, Poland and the U.K.) since 1999. From 1996 to 1999 he was Managing Director for Bossard France. He joined Bossard in 1994 as vice president for Market Development. Between 1990 and 1994 he worked for Arvid Nilsson Boskin A/S, a Danish fastener trading company, where he became Managing Director. Background: Masters Degree in Economics and Business Administration, Program for Executive Development (PED) and Senior Management Program at IMEDE. He was born on May 24, 1956, and is a Danish citizen.

Peter Furrer has been CEO for the Europe area comprising Switzerland and the southern and eastern parts of Europe since 1998. From 1989 to 1993 he was managing director of Bossard Switzerland and, from 1993 onwards, was also responsible for Austria. Background: Swiss certified sales manager, systems marketing FAH and business administration SKU. Peter Furrer was born on May 23, 1944, and is a Swiss citizen.

Scott W. Mac Meekin has been CEO for Asia since 1996. Between 1995 and 1996 he was responsible for the Group's logistics. Prior to joining Bossard he filled various management positions, the last being vice president operations for the Porteous Fastener Company, Ca, USA. Background: Graduate UCLA (ext), MBA National University Singapore, TGMP Harvard Business School. He was born on January 17, 1958, and is a US citizen.

Peter Vogel has been CEO for America since 1998. Between 1980 and 1998 he was chief financial officer of the Bossard Group. From 1973 to 1980 he served in various capacities in Bossard's financial administration. Background: Swiss certified accountant/controller, APM Harvard Business School. Peter Vogel was born on April 7, 1944, and is a Swiss citizen.

#### **Management Contracts**

There are no further management contracts between the Group and companies or persons entrusted with management tasks.

# Compensation, Shareholdings and Loans

Bossard attaches great importance to recruiting, retaining, motivating and fostering well qualified staff at all levels. This is particularly significant where positions are being filled that impact strongly on company management and performance. Compensation should not, however, be a false incentive as this could be damaging to company development in the long term.

According to responsibility, individual performance evaluation is based on the results of the entire group and/or of a specific business segment. Both quantitative and qualitative factors are taken into consideration. Apart from current business results, such evaluation also makes reference to those key figures which are decisive for providing long-term value added for Bossard's future results and growth. Thus this evaluation is closely linked with Bossard's management approach of sustainability and of generating economic value added.

Thus the level of compensation depends noticeably on performance assessment and can vary from year to year according to the targets met. The compensation agreed is intended to reflect the sustainable success of the company and consequently depends on the individual contribution made. Employment contracts with top management must also be market oriented with regard to termination of contract while also protecting the interests of the company. Compensation at top management level is made up of a basic salary and a performance-linked component determined at the employer's discretion. One part of the variable compensation can be paid out in the form of options on shares at market value at the time of payment. These options must not have a share dilution effect on existing shareholders; if necessary, any commitments arising must be covered by the company through the repurchase of shares on the stock market. Compensation in the form of share options is reported in the financial statements under personnel expenses.

Compensation for the board of directors is also made up of a fixed and a variable component. The fixed basic payment is intended to adequately compensate the members of the board for the time invested. When business is going well, the board members participate through a profit-linked, variable payment. This profit-linked component is tied to the economic profit reached (calculated according to the EVA method), i.e. to the profit after deducting the average weighted cost of capital (debts and equity) and dividends paid to the shareholders. One part of the compensation to board members can be paid in options on shares using the same method as described above.

Total compensation to the board of directors and the executive committee members amounted to:

IN CHF	2005	NUMBER OF BENEFICIARIES	2004	NUMBER OF BENEFICIARIES
Members of the board of directors	780,200	6	406,400	6
Members of the executive committee	3,487,114	7	3,905,705	8
Total	4,267,314	13	4,312,105	14

No severance payments were made to members who resigned from the board or the executive committee. The highest total compensation amounted to 2005: CHF 676,600 (2004: CHF 950,774).

# Compensation to Former Members of the Board or Executive Committee

None

#### Additional Honorariums and Remunerations

There were no further honorariums or other remunerations billed by members of the board of directors or the executive committee or by persons closely associated with them for additional services rendered during the reporting year.

### Share Allotment and Share Ownership of the Board and the Executive Committee

No shares were allotted to members of the board or the executive committee as part of their compensation or for other reasons. The registered shares are wholly owned by Kolin Holding AG which, in turn, is wholly owned by the Bossard families. The members of the board of directors and the executive committee held 32,516 bearer shares at December 31, 2005:

#### Options

An overview of the options on shares in Bossard Holding AG held by members of the board and executive committee at December 31, 2005:

ALLOTMENT YEAR	2004	2002
Total options	1,508	1,198
Subscription ratio	1:1	1:1
Exercise price	52.00	48.75
Expiration	2008	2006

The options on shares result from the allotment or purchase within the scope of the above-mentioned employee share option program. The allotment or purchase was undertaken at market (calculated according to the binominal model, Cox, Ross, Rubinstein) at the time of the transaction.

# Loans to Members of the Board of Directors or the Executive Committee

One member of the executive committee has been granted an interest-free loan in the amount of CHF 300,000 to cover relocation costs arising from the business-related change of domicile.

#### Auditors

PricewaterhouseCoopers AG, Zurich, has been the statutory auditor for Bossard Holding AG since 1986 and also serves as Group auditor. The company has been elected up to the general meeting of shareholders in 2005, where it will be proposed that its mandate be renewed for a further year. The lead audit partner is Bruno Häfliger, Swiss certified public accountant. He has been responsible for this auditing mandate since 2003.

Apart from its audit and support in tax issues, PricewaterhouseCoopers did not provide any major consulting or other services in the past year.

The total audit fees for 2005 amounted to CHF 510,000 (2004: CHF 590,000). Apart from these fees, additional services performed (primarily tax advice) were charged in the amount of CHF 46,500 (2004: CHF 42,000).

The audit committee of the board of directors annually evaluates the activities of the audit company. Its evaluation is based on experience of working together with the auditors and the auditing company's own quality assurance measures with regard to this mandate. It also ascertains that the lead audit partner meets the legal requirements concerning professional qualification and independence.

# Principles of Disclosure and Information Policy

With its disclosure policy based on open and transparent communication, Bossard wants to create transparency for investors and financial markets in order to ensure a fair market price for Bossard shares.

We are convinced that in the long term the market will respond to a clear, consistent and informative disclosure policy with a fair valuation of a company's shares. To achieve this goal, Bossard abides by the following principles in its financial reporting and disclosure practices:

- Transparency: The purpose of disclosure is to make the economic drivers that impact on the group more readily comprehensible and to present detailed results of operations.
- Consistency: Disclosure within each reporting period and between the various reporting periods must be consistent and comparable.
- Clarity: Information must be presented as clearly as possible to allow the reader to form a clear picture of business development.
- Relevance: In order to avoid an endless flood of information, data is only disclosed when it is relevant for Bossard's target groups or is required for legal reasons.

# Information Policy

Our consolidated financial statements are drawn up in accordance with International Financial Reporting Standards (IFRS) and published together with a commentary every four months.

Bossard is committed to the principle of equal rights for all shareholders. All publications are made available to all our shareholders at the same time, so that all have the same access to Bossard information. All publications on business results and all press releases are available in German and English on our website www.bossard.com under investor relations.

Bossard stays in contact with the capital market via press conferences, meetings for financial analysts and road shows. We also regularly meet individual or groups of institutional investors and financial analysts.

All publications can be ordered at any time via e-mail at investor@bossard.com or from Bossard Holding AG, Investor Relations, Steinhauserstrasse 70, CH-6300 Zug.

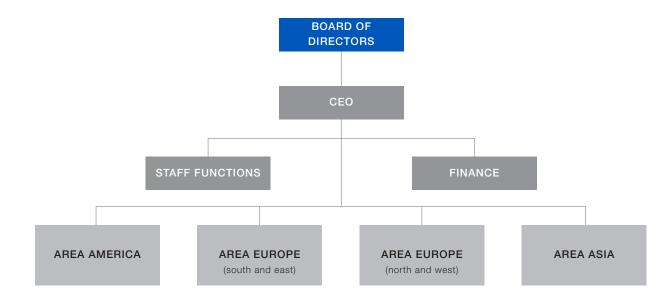
# Shareholders' Participation Rights

Bossard's aim is to make it easy for its shareholders to exercise their legal and statutory rights. Detailed information is available on the Internet under www.bossard.com.

# Group Structure and Shareholders

Bossard's Group structure had been designed to optimally support business operations efficiently, in compliance with legal, taxation and financial requirements. The aim was to make the structure as straightforward as possible and also transparent for anyone outside the Group.

Bossard's generates its entire sales revenues in the industrial fastening sector. Business operations are spread over some 75 locations in major industrial centers worldwide. Thus the group's management structure is oriented geographically.



# **Operational Group Structure**

#### **Major Shareholders**

Kolin Holding AG, Zug, and Bossard Unternehmensstiftung, Zug, form a group of shareholders as defined in art. 20 of SESTA (Swiss Federal Act on Stock Exchanges and Securities Trading). They hold 54.48% (2004: 54.75%) of total voting rights or 25.40% (2004: 26.28%) of the capital entitled to dividend. Kolin Holding AG is wholly owned by the Bossard families. No further shareholders are subject to the obligation to notify as none hold more than 5% of the voting rights.

#### Cross-shareholdings

There are no cross-shareholdings in other companies.

#### **Capital Structure**

Bossard Holding AG holds ordinary share capital in the amount of CHF 32 million; it breaks down as follows:

IN CHF MILLION	2005	2004	
Bearer shares at CHF 10 par capital stock	26.6	26.6	
Registered shares at CHF 2 par capital stock	5.4	5.4	
Total share capital	32.0	32.0	
NUMBER IN 1,000	2005	2004	
Bearer shares issued	2,660	2,660	
Registered shares issued	2,700	2,700	
Total shares issued	5,360	5,360	
Bearer shares entitled to dividend	2,452	2,409	
Registered shares entitled to dividend	2,700	2,700	
Bearer shares equivalents, entitled to dividend at Dec. 31	2,992	2,949	

Only bearer shares are listed on the SWX Swiss Exchange. The registered shares are wholly owned by Kolin Holding AG. Of the ordinary share capital, 208,239 bearer shares at CHF 10 par are held by Bossard Holding AG. 185,000 of these have been held since the increase in the share capital in 1989 but were never listed and in effect can be viewed as authorized but not issued capital. The remaining own shares were repurchased from the stock exchange and serve to hedge commitments from the employee share option program.

#### Authorized and Unissued Share Capital

Apart from the 185,000 own shares as described above Bossard Holding AG does not hold any further authorized but unissued share capital.

\_ \_ \_ \_ \_ \_ \_ \_ \_

#### **Changes in Company Equity**

			RESERVES			
	SHARE	GENERAL	FOR OWN	OTHER	RETAINED	
IN CHF	CAPITAL	RESERVES	SHARES	RESERVES	EARNINGS	TOTAL
Balance at Jan. 1, 2003	32,000,000	16,000,000	7,237,577	26,870,911	4,761,981	86,870,469
Net income					4,477,274	4,477,274
Dividends					-2,314,524	-2,314,524
Changes in reserves			-1,652,484	1,652,484		_
Balance at Dec. 31, 2003	32,000,000	16,000,000	5,585,093	28,523,395	6,924,731	89,033,219
Net income					9,194,522	9,194,522
Dividends					-2,345,408	-2,345,408
Changes in reserves			-762,916	762,916		-
Balance at Dec. 31, 2004	32,000,000	16,000,000	4,822,177	29,286,311	13,773,845	95,882,333
Net income					6,454,715	6,454,715
Dividends					-5,385,170	-5,385,170
Changes in reserves			-1,929,431	1,929,431		_
Balance at Dec. 31, 2005	32,000,000	16,000,000	2,892,746	31,215,742	14,843,390	96,951,878

#### **Bonus Certificates**

The company has issued no bonus certificates.

#### Conditions Governing the Transferability of Shares

According to art. 6 of the articles of incorporation, the board of directors must approve the transfer of registered shares. For substantial reasons such as acquisition by a competitor or fiduciary purchase, the board of directors may reject such a transfer request, primarily to protect the purpose of the company and to maintain its economic independence. The listed bearer shares are fully transferable.

# **Convertible Bonds and Options**

Currently, the Group has no convertible bonds outstanding. The following options on shares were issued by Bossard Holding AG within the scope of its employee share option program (see 18 in the notes to the consolidated financial statements). Status at December 31, 2005:

ALLOTMENT YEAR	EXPIRATION	NUMBER	EXERCISE PRICE	SUBSCRIPTION RATIO
2002	2006	1,198	48.75	1:1
2004	2008	1,508	52.00	1:1
Total		2,706		

To cover the option commitments, shares were repurchased from the Swiss Exchange to avoid dilution of shareholder investments and voting rights if the options are exercised.

# Investor Information

	2005	2004	2003	2002	2001 <sup>1)</sup>
Share capital					
Baerer shares at CHF 10 par					
Capital stock in CHF 1,000	26,600	26,600	26,600	26,600	26,600
Number of shares issued	2,660,000	2,660,000	2,660,000	2,660,000	2,660,000
Number of shares entitled to dividend	2,451,761	2,408,761	2,391,758	2,349,608	2,404,906
Registered shares at CHF 2 par					
Capital stock in CHF 1,000	5,400	5,400	5,400	5,400	5,400
Number of shares issued	2,700,000	2,700,000	2,700,000	2,700,000	2,700,000
Number of shares entitled to dividend	2,700,000	2,700,000	2,700,000	2,700,000	2,700,000
Baerer shares equivalents,					
entitled do dividend at Dec. 31	2,991,761	2,948,761	2,931,758	2,889,608	2,944,906
Market price					
Ticker-Symbole (BOSZ/BOS)					
Volume traded (Daily average)	2,275	3,853	3,700	2,532	2,070
Closing price at Dec. 31	80.0	70.0	55.0	31.0	30.0
Baerer share high in CHF	86.3	75.0	55.5	43.8	75.0
Baerer share low in CHF	66.9	51.5	26.3	28.0	24.0
Dividend per share					
Baerer share in CHF	2.3 2)	1.8	0.8	0.8	
Registered share in CHF	0.46 2)	0.36	0.16	0.16	
In % of share capital	23.0 5)	18.0	8.0	8.0	
Dividend yield (Basis: Price at Dec. 31)	2.9%	2.6%	1.5%	2.6%	
Earnings per share <sup>3)</sup>					
Baerer share in CHF	6.57	5.99	3.16	3.14	-3.89
Registered share in CHF	1.31	1.20	0.63	0.63	-0.78
Cash flow per share <sup>3)</sup>					
Baerer share in CHF	10.54	9.66	6.95	7.26	0.71
Registered share in CHF	2.11	1.93	1.39	1.45	0.14
Price/earnings ratio (Basis: Price at Dec. 31)	12.2	11.7	17.4	9.9	-7.7
Net worth per share 4)					
Baerer share in CHF	56.6	49.9	47.4	46.8	45.8
Registered share in CHF	11.3	10.0	9.5	9.4	9.2
Market capitalization (Basis: Price at Dec. 31)					
In CHF million 4)	239	206	161	90	88
In % of shareholders' equity	141.4	140.1	116.0	66.2	65.5

1) Share split 1:10 in 2001; prior years have been adjusted accordingly

Proposal to annual general meeting
 Basis: average number of outstanding shares entitled to dividend
 Basis: number of outstanding shares entitled to dividend at year-end
 19% dividend plus 4% jubilee dividend has been declared

The articles for incorporation do not include any provisions for opting out or opting up.

IN CHF MILLION	2005	2004	2003	2002	2001
Economic Value Added Analyse					
Gross Sales	514.9	497.3	433.4	449.7	507.6
Earnings before interest and taxes (EBIT)	31.1	27.2	15.9	18.4	5.9
Effective tax rate in %	21.0	20.7	23.5	14.1	-5.1
Net operating profit after tax (NOPAT)	24.6	21.5	12.1	15.8	6.2
Equity	169.3	147.3	139.0	135.2	134.9
Gross financial debt	133.2	110.9	109.6	127.8	165.2
Less cash at banks and marketable securities	10.0	6.8	5.9	7.1	4.3
Capital employed (Year end)	292.5	251.4	242.7	255.9	295.8
Average annual capital employed (1)	272.0	247.1	249.3	275.9	304.5
Return on average capital employed (ROCE) in %	9.0	8.7	4.9	5.7	2.0
Cost of financial debt in %					
Average cost of financial debt	3.7	3.6	3.9	4.3	4.9
Less effective tax	21.0	20.7	23.5	14.1	-5.1
Cost of financial debt after tax	2.9	2.9	3.0	3.7	5.1
Cost of equity in %					
Risk free rate					
(Basis: Yearly average of yield Swiss government bor	nd) 2.0	2.7	2.6	3.2	3.7
Risk premium	5.5	5.5	5.5	5.5	5.5
Cost of equity	7.5	8.2	8.1	8.7	9.2
Equity of total assets	43.7	42.7	42.4	40.0	35.4
Weighted average cost of capital (WACC) in $\%$	4.6	4.7	5.1	5.7	6.4
Economic profit in % (ROCE – WACC) (2)	4.4	4.0	-0.2	0.0	-4.4
Economic profit in CHF Million (1) (2)	12.0	9.8	-0.5	0.0	-13.4

IN CHF MILLION	2005	2004	2003	2002	2001
Economic Book Value (EBV)					
Market value added (Economic profit/WACC)	260.9	208.5	-9.8	0.0	NA
Capital employed	292.5	251.4	240.8	254.6	NA
Implied enterprise value	553.4	459.9	231.0	254.6	NA
Less gross financial debt	133.2	110.9	109.6	127.8	NA
Add cash at banks and marketable securities	10.0	6.8	5.9	7.1	NA
Economic book value at Dec. 31	430.2	355.8	127.3	133.9	NA
<b></b>					
Market valuation and key ratios					
Share price at Dec. 31 in CHF	80.0	70.0	55.0	31.0	30.0
Market capitalization	239.3	206.4	161.2	89.6	88.3
Net financial debt	123.2	104.1	103.7	120.7	160.9
Enterprise value (EV)	362.5	310.5	264.9	210.3	249.2
	70.4	<u> </u>	01.1	40.0	40.1
EV in % of gross sales		62.4	61.1	46.8	49.1
EV / EBITDA	8.7	7.7	8.9	6.3	11.0
EV / EBIT	11.6	11.4	16.7	11.4	42.2
EV / NOPAT	14.7	14.4	21.9	13.3	40.2
Price/book value per share	1.4	1.4	1.2	0.7	0.7
Return on equity in %	13.2	12.7	6.9	7.1	-7.7

 NOPAT
 Net operating profit after taxes

 ROCE
 Return on capital employed

 WACC
 Weighted average cost of capital

 EV
 Enterprise value





# Important Dates

April 19, 2006	Annual General Meeting		
June 6, 2006	Interim Report 1 <sup>st</sup> four months 2006		
October 3, 2006	Interim Report 2 <sup>nd</sup> four months 2006		
January 30, 2007	First Results 2006		

# Board of Directors and Management

### Board of Directors of Bossard Holding AG

Dr. Kurt Reichlin, Zug; Chairman
Rolf E. Thurnherr, Lieli; Deputy Chairman
Edwin Huber, Zug; Employee Representative
Dr. Beat E. Lüthi, Zurich
Dr. Thomas Schmuckli, Cham
Helen Wetter-Bossard, Zug

#### **Executive Committee**

David Dean, Volketswil; CEO Stephan Zehnder, Baar; CFO Julius Brun, Lucerne; Chief of Staff Peter Erlangsen, Walchwil; CEO North and West Europe Peter Furrer, Cham; CEO South and East Europe Scott W. Mac Meekin, SG-Singapore; CEO Asia Peter Vogel, US-Rye NH; CEO America

# Auditors

PricewaterhouseCoopers AG, Zurich

Status: March 2006

Annual Report 2005

Publisher: Bossard Holding AG Steinhauserstrasse 70 6301 Zug, Switzerland Phone +41 41 749 66 11 Fax +41 41 749 66 22 investor@bossard.com, www.bossard.com

Conception and design: Eclat, Erlenbach ZH, Switzerland Photography: Martin Graf, Basel, Switzerland; Nik Hunger, Zürich, Switzerland Print: Multicolor Print AG, Baar, Switzerland © Bossard Holding AG 2005

This annual report is also available in German and on our website www.bossard.com.

Dieser Geschäftsbericht ist auch in deutscher Sprache erhältlich und im Internet unter www.bossard.com zu beziehen.



#### **Globalization of Coffee Consumption**

In the past few years coffee consumption worldwide has increased rapidly. To meet this demand modern high-performance coffee machines provide up to 400 cups of this stimulating beverage per hour. Design, efficiency and quality are just as important as capacity. Multifunctional fastening elements, jointly developed by the customer and Bossard, create new, reliable and rational solutions.



#### More Room in the Galley

Today shipbuilders face a real challenge: The market is calling for boats which allow a comfortable life at sea but still ensure high sailing performance together with optimal safety. Fastening elements by Bossard with high stability and resistance against corrosion can withstand wind, water and weather, and thus meet the very highest quality standards for seaworthiness.



#### No Progress without Measuring Instruments

Highly sophisticated precision instruments are required for really accurate weighing, measuring and recording. Their electronic and mechanical components work on the basis of continuous, interactive contact. Special articles with features well beyond recognized standards are used daily in the service of research and development. Additionally, Bossard supplies a logistics concept to manage C parts efficiently.



#### Farmers are Stepping on the Gas

The volume of horsepower on fields throughout the world is growing visibly. More and more farmers are using bigger machines with better performance. Durable and firm fastenings are essential to guarantee such performance. Bossard's sophisticated logistics not only supplies manufacturers with C parts, but also makes a decisive contribution to maintaining Bossard's worldwide service.



#### More Speed, more Performance, and Punctual

Distances of up to ten times the circumference of the earth per year, extreme weather conditions, high acceleration and stopping power, and a haulage weight of up to 2,200 gross registered tons: These are the stresses and strains to which trains are exposed. Consequently, the highest demands are made on the countless fastening elements by Bossard used in a train – for the safety and comfort of the passengers.

Bossard Holding AG Steinhauserstrasse 70 CH-6301 Zug Phone +41 41 749 66 11 Fax +41 41 749 66 22 www.bossard.com investor@bossard.com