

Welcome!

Bossard Group – Semi-Annual Results 2023

Agenda

- Highlights 2023
- Financial Review
- Strategy 200 Progress
- Outlook 2023

Highlights 2023

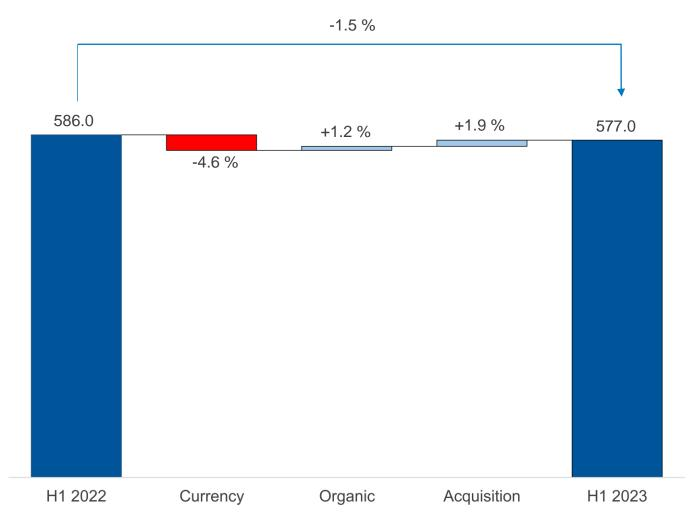
BOSSARD GROUP Highlights H1 2023

- Sales & EBIT 2nd best result in Bossard history
- Global demand normalization after peaks in 2021 & 2022
- High, negative FX impact
- Only slow recovery in China...
- Focus on sunrise industries paid off (EV, railway)
- "Proven Productivity" services new business & customer loyalty
- New digital platform rollout in Singapore successfully completed

Financial Review

NET SALES June YTD 2023

in CHF million



- Marked currency impact due to appreciation of the Swiss Franc.
- Gratifying growth rates in focus industries railway and electromobility.
- Demand normalization in sectors that benefited from the pandemic.
- Shorter delivery times and higher availability drives stock level normalization and demand at customers.

FINANCIAL PERFORMANCE Income Statement as per June 30, 2023

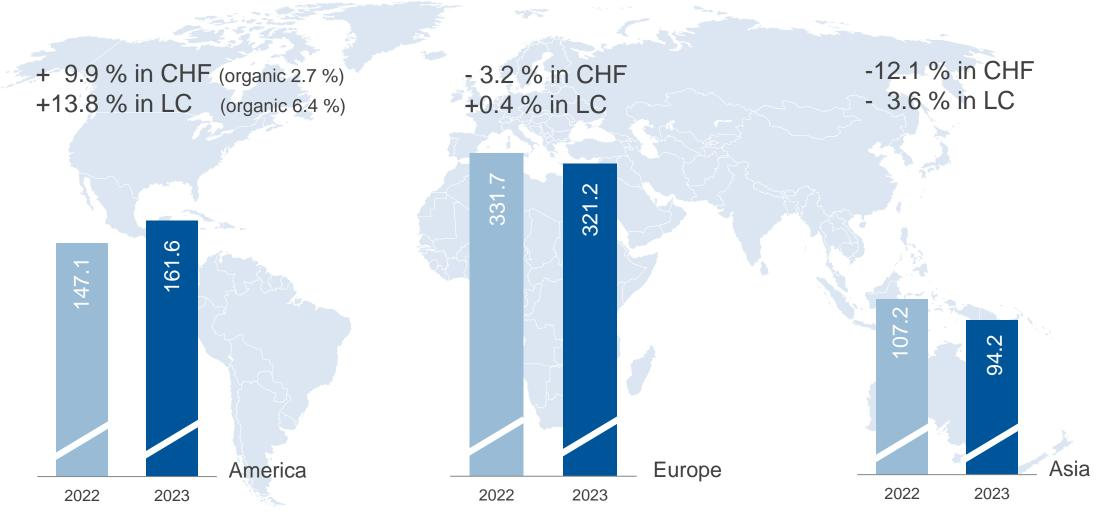
in CHF million

	H1 2022	H1 2023	+/-
Net sales	586.0	577.0	-1.5 %
Gross profit	184.8	184.4	-0.2 %
in %	31.5 %	32.0 %	
Selling expenses	-68.3	-73.4	7.5 %
Administration expenses	-39.3	-41.4	5.3 %
EBIT	77.2	69.6	-9.8 %
in %	13.2 %	12.1 %	
Result from associated companies	-0.5	-0.5	
Financial result	-2.3	-5.6	
Income before taxes	74.4	63.5	-14.7 %
Taxes	-14.5	-13.6	-6.2 %
Net income	59.9	49.9	-16.7 %
in %	10.2 %	8.6 %	

- Higher gross profit margin due to well maintained price levels, regional and product mix
- Higher cost due to:
 - change of scope
 - increase in FTE's
 - wage inflation
 - higher travel and marketing costs
 - rollout new digital platform
 - strategic initiatives
- Financial result
 - higher interest rates and negative currency impact

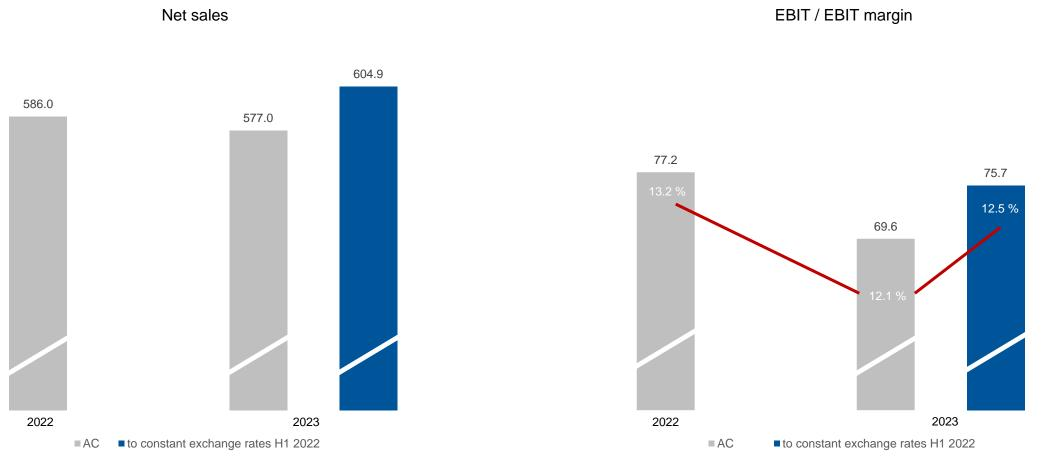
NET SALES DEVELOMPENT June 2023 YTD

in CHF million



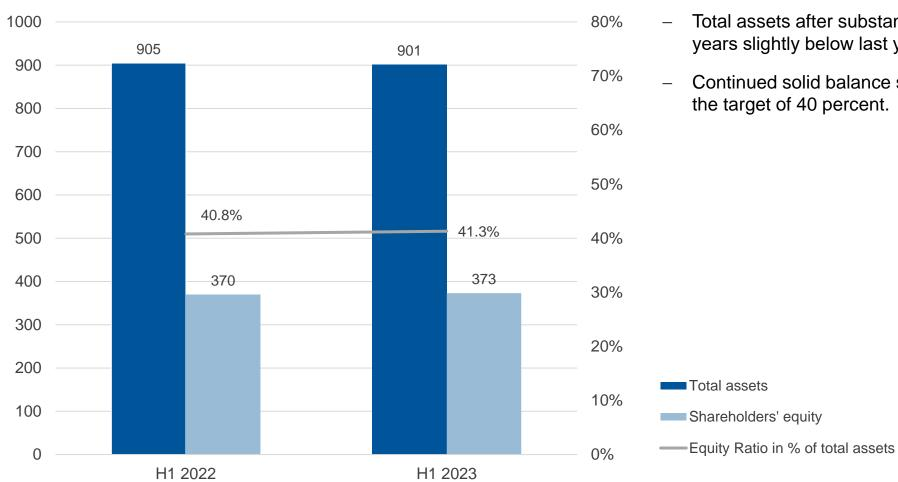
FINANCIAL PERFORMANCE 9 Net Sales & EBIT Development 2022/2023 at constant Exchange Rates

in CHF million



SOLID BALANCE SHEET As per June 30

in CHF million

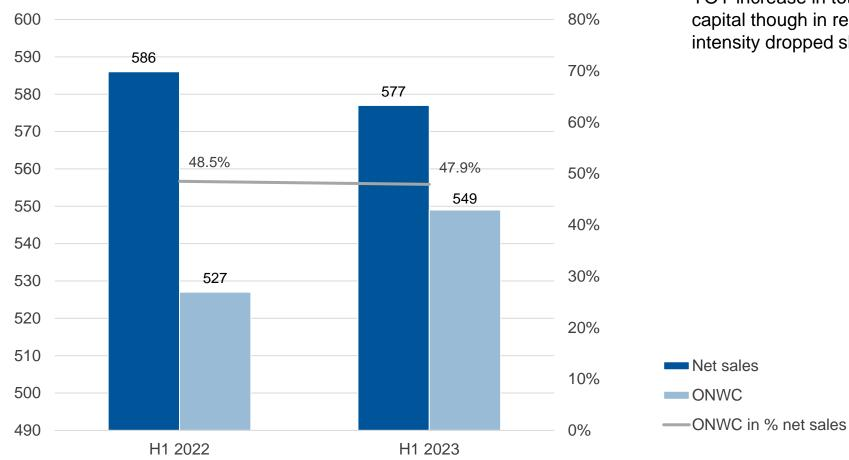


Equity ratio

- Total assets after substantial rise in the last two years slightly below last year's level.
- Continued solid balance sheet. Equity ratio beyond the target of 40 percent.

OPERATING NET WORKING CAPITAL As per June 30

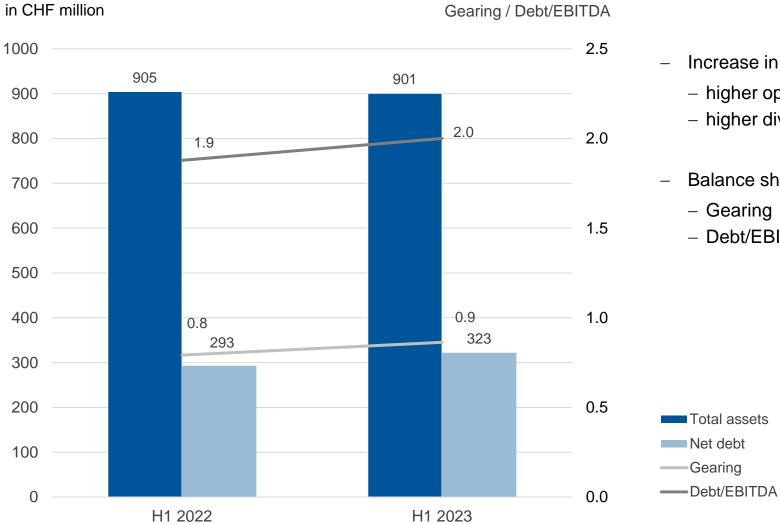
in CHF million



ONWC

 YOY increase in total operating net working capital though in relation to sales capital intensity dropped slightly.

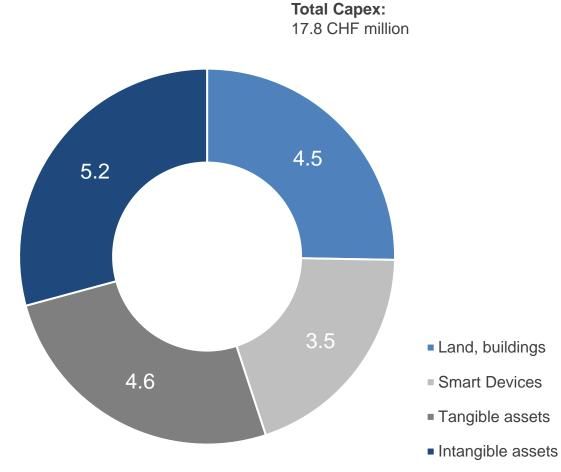
SOLID BALANCE SHEET RATIOS As per June 30



- Increase in net debt mainly due to:
 - higher operating net working capital
 - higher dividend payout in 2023 in comparison to 2022
- Balance sheet ratios within the long-term funding ratios
 - Gearing <1.3x - Debt/EBITDA <2.0x

CAPITAL EXPENDITURES June 2023 YTD

in CHF million



Land, buildings

- Office and warehouse capacity expansion in France and Taiwan
 - Moved to new facility in Taiwan end of June 2023
 - In France project completion planned by the end of 2023

Tangible assets

Replacement / expansion of warehouse equipment, machinery, office equipment and cars

Intangible assets

- General IT investment / replacement
- New global enterprise resource system (ERP)

Smart Devices

- Scales and electronic labels for Smart Factory installations

CASH FLOW STATEMENT As per June 30

in CHF million

	Actual H1 2022	+/-	Actual H1 2023	+/- in %
Cash flow from operating activites before NWC	77.4	-12.9	64.5	-16.7 %
Change in NWC	-93.0		-10.1	
Cash flow from operating activities	-15.6	70.0	54.4	-448.7 %
Fixed ecceta	11 7		10.6	
Fixed assets Intangible assets	-11.7 -8.7		-12.6 -5.2	
Net acquisitions	0.0		1.3	
Other financial assets	0.0		1.7	
Cash flow from investing activites	-20.4	5.6	-14.8	-27.5 %
Free cash flow	-36.0	75.6	39.6	

- Substantial change in cash flow from operating activities mainly due to lower inventory in comparison to the build up in 2022
- Intangible assets less capitalized cost for new digital platform
- Net acquisitions cash inflow related to purchase price adjustment for acquisition of Penn Engineered Fastener
- Overall strong free cash flow

BOSSARD

Strategy 200 Progress

Accelerated profitable and sustainable growth...

- ... based on our proven business model
- ... organically and through acquisitions
- ... to achieve relevant market shares in our key markets
- ... through 7 strategic initiatives

STRATEGY 200 Together We Create - Efficiency in Collaboration



Initiatives on talent & leadership management to retain and develop talent in a scarce global market.

STRATEGY 200 Sales Engine - Efficiency in Customer Acquisition



Shift to digital lead generation and harmonized sales roles results in 30 percent more qualified leads across the group and a faster pipeline conversion.

Ramping-up of AI-based services (e.g., enhanced Smart Factory Logistics – SFL - or Real-Time Manufacturing Service - RMS).

STRATEGY 200 Operations Engine - Efficiency in our Operations



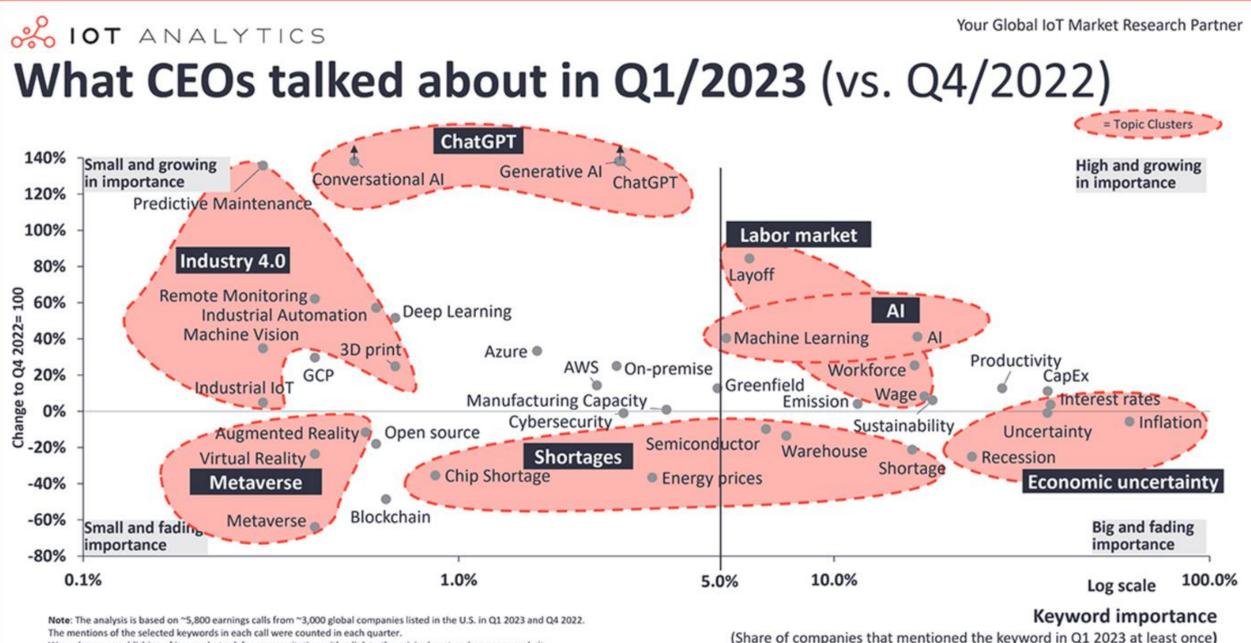
Successful implementation of Microsoft D365 in Denmark, Sweden and Singapore – next: Thailand, Malaysia, France and USA.

Increased internal efficiency through AI-based tools (automation), e.g., Product Solution Advisor.

Outlook 2023

OUTLOOK 2023 Influencing Factors

- Global markets cooling off...
- High, negative FX impact to continue
- Supply chains continue to normalize, and thus availability
- Inventories have reached peak levels with a positive impact on cashflows
- Wage inflation, digitalization initiatives and interest rates driving cost base
- Further potential for above-average growth in sunrise industries (EV, railway, automation)
- ... with "Proven Productivity" services



We welcome republishing of images but ask for source citation with a link to the original post and company website. Source: IoT Analytics Research 2023.

Q1 FY23 v Q4 FY22: Most Mentioned Keywords v Highest Growth Keywords



Thank you!

Contacts

Daniel Bossard CEO Bossard Group Steinhauserstrasse 70 CH-6301 Zug

daniel.bossard@bossard.com T: +41 41 749 61 00 www.bossard.com Stephan Zehnder CFO Bossard Group Steinhauserstrasse 70 CH-6301 Zug

stephan.zehnder@bossard.com T: +41 41 749 65 94 www.bossard.com

FINANCIAL CALENDAR Events and announcements

- Publication of sales results, 3rd quarter 2023
- Bossard site visit at Komax
- Publication of sales results 2023
- Meeting for financial analysts & media conference
- Publication of annual report 2023
- Annual general meeting
- Publication of sales results, 1st quarter 2024

October 12, 2023 November 13, 2023 January 12, 2024 February 28, 2024 February 28, 2024 April 8, 2024 April 8, 2024

Link to the Bossard Investor Manual

This document has been prepared by the company solely for the use of the conference call on July 20, 2023, concerning the publication of the semi-annual result 2023. The information contained in this document has not been independently verified and includes assumptions and estimates that may not be correct and no representation or warranty, express or implied, is made as to, and no reliance should be placed on, the fairness, accuracy, completeness or correctness of the information or opinions contained herein. None of the company or any of their respective affiliates, advisors or representatives shall have any liability whatsoever arising from any use of this document, or its contents, or otherwise arising in connection with this document.

This presentation may contain certain forward-looking statements relating to the Group's future business development and economic performance. Such statements may be subject to a number of risks, uncertainties and other important factors, such as but not limited to (1) competitive pressures; (2) legislative and regulatory developments; (3) global, macroeconomic and political trends; (4) fluctuations in currency exchange rates and general financial market conditions; (5) delay or inability in obtaining approvals from authorities; (6) technical developments; (7) litigation; (8) adverse publicity and news coverage, which could cause actual development and results to differ materially from the statements made in this presentation. Bossard assumes no obligation to update or alter forward-looking statements whether as a result of new information, future events or otherwise.

This document does not constitute an offer or invitation to purchase shares and neither it nor any part of it shall form the basis of or be relied upon in connection with any contract or commitment whatsoever.